THE OXFORD DENTAL COLLEGE

(Recognized by the Govt. of Karnataka, Affiliated to Rajiv Gandhi University of Health Sciences, Karnataka & Dental Council of India, New Delhi) Bommanahalii, Hosur Road, Bangalore - 560 068. Ph: 080-61754680 Fax: 080 - 61754693E-mail:deandirectortodc@gmail.com

Website: www.theoxford.edu

Add on Certificate Programs conducted based on feedback received from stakeholders

Index

SL. No.	Particulars	Page No.
1.	Sample copies of Report on Add on Certificate Programs and Feedback forms 2016-17	2 - 14
2.	Sample copies of Report on Add on Certificate Programs and Feedback forms 2017-18	15 - 33
3.	Sample copies of Report on Add on Certificate Programs and Feedback forms 2018-19	34 - 55
4.	Sample copies of Report on Add on Certificate Programs and Feedback forms 2019-20	56 - 81
5.	Sample copies of Report on Add on Certificate Programs and Feedback forms 2020-21	82 - 111

Dean and Director

The Oxford Dental College, Bommnahalli Hosur Road Bengaluru - 560 068



THE OXFORD DENTAL COLLEGE

(Recognized by the Govt. of Karnataka, Affiliated to Rajiv Gandhi University of Health Sciences, Karnataka & Affiliated by Dental Council of India, New Delhi)

Bommanahalli, Hosur Road, Bangalore – 560 068.

Ph: 080-61754680 Fax: 080 – 61754693E-mail:deandirectortodc@gmail.com

Website: www.theoxford.edu

2016-17

SL. No.	Name of the programs
1.	Neck and Back Pain - Self Management ENT Strategies - 40
2.	Orthognathic Surgery - 20
3.	Implant Training Course - 07
4.	Digitalization in Prosthodontics - 08
5.	Newer Functional Appliances - 16
6.	Tobacco Cessation Counselling - 25
7.	Cytopathology - An Insight into Non-invasive Diagnostic Technique- 30
8.	Dental Caries - 18

PRINCIPAL

The Oxford Dental College

Bommanahalli, Hosur Road,

Bangalore - 560 068.

THE OXFORD DENTAL COLLEGE

(Recognized by the Govt. of Karnataka, Affiliated to Rajiv Gandhi University of Health Sciences, Karnataka & Dental Council of India, New Delhi) Bommanahalli, Hosur Road, Bangalore - 560 068. Ph: 080-61754680 Fax: 080 - 61754693E-mail:deandirectortodc@gmail.com

Website: www.theoxford.edu

Orthognathic Surgery

Circular

This to inform that the Department of Oral and Maxillofacial Surgery is conducting an add on course on Orthognathic Surgery for MDS students at 10am on 17th to 21st May 2016

Resource person: Dr. K Umesh

Dr. Harish Kumar A

Dr. Ramakrishna T

Organizers: Department of Oral and Maxillofacial Surgery

Beneficiaries: MDS students

Venue: Seminar Hall

Registration: On or before 17th May 2016

Dept. of Oral & Maxillofacial Surgery & Implantology The Oxford Dental College, Bangalore

Principal

PRINCIPAL

The Oxford Dental College Bommanahalli, Hosur Road, Bangaiore - 560 068.



THE OXFORD DENTAL COLLEGE

(Recognized by the Govt. of Karnataka, Affiliated to Rajiv Gandhi University of Health Sciences, Karnataka & Delhi)

Bommanahalli, Hosur Road, Bangalore – 560 068.

Ph: 080-61754680 Fax: 080 – 61754693E-mail:deandirectortodc@gmail.com

Website: www.theoxford.edu

Activity Report

Title: Orthognathic Surgery - Add on Course

Objective: To enhance knowledge in orthognathic surgery, to reduce treatment time

in patients.

Date: 17/05/2016 -21/05/2016

Time: 10.00 am to 3.00 pm

Location: The Oxford Dental College, Bangalore

Organized by: Dr. K Umesh (Prof & HOD, Oral and Maxillofacial Surgery)

Audience: Postgraduates

Speaker: Dr. K Umesh

Method adopted: Lecture, hands on experience

Materials used: Power point presentation, banner, videos

Description: Dr. K Umesh (MDS) is working as Prof & HOD of Oral and Maxillofacial Surgery department at The Oxford Dental College & Research Centre, Bangalore. The session of the 5-day program kicked off with a lecture by Dr. K Umesh (Prof &HOD) on "Introduction to orthognathic surgery" followed by lecture on "Orthognathic surgery in today's practice". The lectures varied on a variety of topics including case studies on Orthognathic surgery, Case Selection, Treatment Planning and Case Discussion. The final day of the course was initiated by Dr. K Umesh with a hands-on session, patients were called to the Department of Oral and maxillofacial surgery. Under the guidance of K Umesh the cases were diagnosed and treatment planning by PG students. The hands-on session was conducted to provide clinical experience to the student, assessment of the participants was conducted to evaluate the success of the program as well as grading the participants.

PRINCIPAL

The Oxford Dental College
Bommanahalli, Hosur Road,
Bangalore - 560 068.



THE OXFORD DENTAL COLLEGE


(Recognized by the Govt. of Karnataka, Affiliated to Rajiv Gandhi University of Health Sciences,
Karnataka & Dental Council of India, New Delhi)


Bommanahalli, Hosur Road, Bangalore – 560 068.

Ph: 080-61754680 Fax: 080 – 61754693E-mail:deandirectortodc@gmail.com

Website: www.theoxford.edu

Speaker giving lecture to audience





Course Co-ordinator (Department of OMFS)

Professor & Head

Dept. of Oral & Maxillofacial Surgery & Implantology

The Oxford Dental College, Bangalore

विका सर्वेत्र आसते हैं। हिस्से 1974

CHILDREN'S EDUCATION SOCIETY (Regd.) THE OXFORD DENTAL COLLEGE

(Recognized by the Govt. of Karnataka, Affiliated to Rajiv Gandhi University of Health Sciences, Karnataka & Mamp; Recognised by Dental Council of India, New Delhi) Bommanahalli, Hosur Road, Bangalore – 560 068.

Ph: 080-61754680 Fax: 080 – 61754693E-mail:deandirectortodc@gmail.com Website: www.theoxford.edu

Digitalization in Prosthodontics

Circular

Date: 08-03-2017

This is to inform that the Department of Prosthodontics and Crown & Bridge is conducting a program on "Digitization in Prosthodontics" from 13/03/2017 to 18/03/2017.

Resource Person: Dr. Malathi Dayalan

Organisers: Department of Prosthodontics and Crown & Bridge.

Beneficiaries: 3rd Year MDS of Department of Prosthodontics and, Crown & Bridge.

Venue: 7th Floor, The Oxford Dental College

Principal

Copy to:

1. All Departments HODs

PRINCIPAL
The Oxford Dental College
Bommanahalli, Hosur Road,
Bangalore - 560 068.



THE OXFORD DENTAL COLLEGE

(Recognized by the Govt. of Karnataka, Affiliated to Rajiv Gandhi University of Health Sciences, Karnataka & Dental Council of India, New Delhi)

Bommanahalli, Hosur Road, Bangalore – 560 068.

Ph: 080-61754680 Fax: 080 – 61754693E-mail:deandirectortodc@gmail.com

Website: www.theoxford.edu

Activity Report

Title: Digitization in Prosthodontics

Objective: Enhance knowledge about recent trends of Digitization in Prosthodontics

and its practical application in clinical set up.

Date: 13/03/2017 to 18/03/2017

Time: 10:00 am to 3:00 pm

Location: The Oxford Dental College, Bangalore

Organized by: Department of Prosthodontics, The Oxford Dental College

Audience: 3rd year MDS Students of Department of Prosthodontics

Speaker: Dr. Malathi Dayalan.

Method adopted: Lecture, hands on experience and live demonstration

Materials used: Power point presentation, pamphlets, flyers, banner, back drop and

videos

Description: Dr. Malathi Dayalan, Head of Department, Department of Prosthodontics gave introduction on Digitization in prosthodontics, as digitalization has become a part and parcel of contemporary prosthodontics with the probability of most of the procedures being based on the digital techniques in the near future. Digitalized dentistry enables efficient, fast and precise and error free production of fixed prosthodontics appliances. Early 1980s also paved a way for computer aided design/computer aided manufacturing (CAD-CAM) technology. She also covered clinical and lab procedures like use of CAD-CAM technology, stereo lithography, rapid prototyping, use of virtual articulators and digital face bows, digital radiographs and also in the field of training education and research by the use of virtual patient program, dental software, electronic recording of jaw motion, retention testing device, audio visual aids.

PRINCIPAL

The Oxford Dental College
Bommanahalli, Hosur Road,
Bangalore - 560 068.



CHILDREN'S EDUCATION SOCIETY (Regd.) THE OXFORD DENTAL COLLEGE

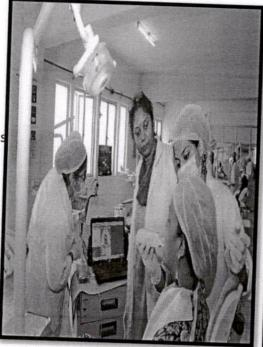
(Recognized by the Govt. of Karnataka, Affiliated to Rajiv Gandhi University of Health Sciences, Karnataka & Dental Council of India, New Delhi)

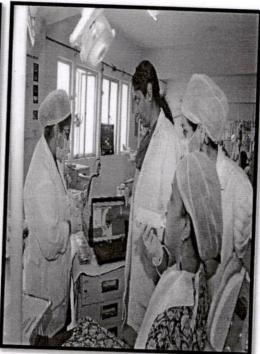
Bommanahalli, Hosur Road, Bangalore – 560 068.

Ph: 080-61754680 Fax: 080 – 61754693E-mail:deandirectortodc@gmail.com

Website: www.theoxford.edu

Speaker demonstrating T-Scan instrument





Outcome Analysis - 8 students are now able to understand the concept of digitization and able to apply the knowledge and concepts in practical clinical areas.

Course Co-ordinator (Department of Prosthodontics)

Professor & Head

Dept. of Prosthodontics and Crown & Bridge

The Oxford Dental College, Bangalore

Gotty West

CHILDREN'S EDUCATION SOCIETY (Regd.)

THE OXFORD DENTAL COLLEGE

(Recognized by the Govt. of Karnataka, Affiliated to Rajiv Gandhi University of Health Sciences, Karnataka & Samp; Recognised by Dental Council of India, New Delhi)

Bommanahalli, Hosur Road, Bangalore – 560 068.

Ph: 080-61754680 Fax: 080 – 61754693E-mail:deandirectortodc@gmail.com

Website: www.theoxford.edu

Cytopathology - An Insight into Non-invasive Diagnostic Technique

Circular

Date: 20-07-2016

This is to inform that the Department of Oral Pathology is conducting an Add on course on "Oral Cytopathology - An insight into non-invasive diagnostic procedure" from 1/08/2016 - 5/08/2016

Resource Person: Dr. Leeky Mohanty

Organizers: Department of Oral Pathology and Microbiology

Beneficiaries: OMR, Oral Path, OMFS PGs

Venue: The Oxford Dental College

Principal

PRINCIPAL X

The Oxford Dental College; Bommanahalli, Hosur Road, Bangalore - 560 068.

Copy to:

1. All Departments HODs



THE OXFORD DENTAL COLLEGE

(Recognized by the Govt. of Karnataka, Affiliated to Rajiv Gandhi University of Health Sciences, Karnataka & Delhi)

Bommanahalli, Hosur Road, Bangalore – 560 068.

Ph: 080-61754680 Fax: 080 – 61754693E-mail:deandirectortodc@gmail.com

Website: www.theoxford.edu

Activity Report

Title: Oral Cytopathology: an insight into the invasive diagnostic procedure

Objectives:

To train the PG students in Cytopathological techniques and staining procedures

To make the PGs understand the application and interpretation of the Cytopathology Slides

Date: 1/08/2016 - 5/08/2016

Time: 9.00 am - 3.00 pm

Location: The Oxford Dental College, Bangalore

Organized by: Department of Oral Pathology and Microbiology

Audience: OMR, Oral Path, OMFS PGs

Speaker: Dr. Leeky Mohanty

Method adopted: Lecture, hands on experience and live demonstration

Materials used: Power point presentation, pamphlets, flyers, banner, back drop and

videos

Description:

The Department of Oral Pathology, Oxford Dental College conducted an **Add on Course on** "Oral Cytopathology - an insight into non-invasive diagnostic procedure" from 1/08/2016 – 5/08/2016. A total of 30 PG students from Oxford Dental College were educated on Cytopathology, its importance in Diagnosis, Staining and interpretation of cytological smears and limitations of Cytopathology over Surgical Histopathology. The scientific session was conducted by Dr. Leeky Mohanty.

Numerous cases of pathology were discussed with cytopathological slides of the same. The students actively participated and showed keen interest in the Hands-on program on preparation of Cytological smears and staining.

During the course, students actively participated and successfully completed the course and the session ended with positive feedback of all the participants. This was followed by the Valedictory function. The proceedings of the course ended on 5/08/2016. The Organizing committee by Department of Oral pathology and students who participated were appreciated for all the efforts put to make the event a great success.

PRINCIPAL
The Oxford Dental College,
Bommanahalli, Hosur Road,
Bangalore - 560 068.





THE OXFORD DENTAL COLLEGE


(Recognized by the Govt. of Karnataka, Affiliated to Rajiv Gandhi University of Health Sciences, Karnataka & Pecognised by Dental Council of India, New Delhi)

Bommanahalli, Hosur Road, Bangalore – 560 068.

Ph: 080-61754680 Fax : 080 – 61754693E-mail:deandirectortodc@gmail.com Website: www.theoxford.edu



Lecture on Cytopathology



Slide Demonstration on Cytopathology



THE OXFORD DENTAL COLLEGE

(Recognized by the Govt. of Karnataka, Affiliated to Rajiv Gandhi University of Health Sciences, Karnataka & Dental Council of India, New Delhi)

Bommanahalli, Hosur Road, Bangalore – 560 068.

Ph: 080-61754680 Fax: 080 – 61754693E-mail::leandirectortodc@gmail.com

Website: www.theoxford.edu

Outcome Analysis – The PG students gained knowledge of the basics of Cytopathological procedures and learnt the skill of staining and interpretation of cytological smears. They also were educated on advanced cytological techniques and their application in clinical and surgical Histo-pathological Diagnosis.

Annexures:

- 1. Committee Meeting Minutes copy extract
- 2. Circular copy
- 3. Program details copy
- 4. Certificate copy
- 5. Attendance register extract
- 6. Study Material copy (Soft & Hard)

Course Co-ordinator

Professor & Head

Dept. of Oral Pathology & Microbiology

The Oxford Dental College, Bangalore



THE OXFORD DENTAL COLLEGE

(Recognized by the Govt. of Karnataka, Affiliated to Rajiv Gandhi University of Health Sciences, Karnataka & Dental Council of India, New Delhi) Bommanahalli, Hosur Road, Bangalore - 560 068. Ph: 080-61754680 Fax: 080 - 61754693E-mail:deandirectortodc@gmail.com

Website: www.theoxford.edu

Feedback forms

CHIES.
Comment of the second
ज़िला सबेच शोजते /7 हिस्स 1974

CHILDREN'S EDUCATION SOCIETY (Regd.)

THE OXFORD DENTAL COLLEGE

(Recognized by the Govt. of Karnataka, Affiliated to Rajiv Gandhi University of Health Sciences, Karnataka Karnataka Karnataka (Health Forest) of Letter Mour Delta.

Freedback.

			ty Feedback		n - 20_1 -	_	110					
Faculty	Name	PRIYA	SUBLAM			_	- 0			- 4	-	
Depart	ment	1600	DONTICS	Designation		_	FF	OF	655	OK	'X H	O.D
SI.No.			Questions			2	3	4	5	6 7	8	9
1.			courage facult		on in					-	1	
2.	Whether	The second livery with the second	labus are rele	The second secon					П	L	1	T
3.	Extent of	f coverage of	modern/adv	anced topics	into the	T				T		T
4.	51.05247031470	program de	signed helps s	students to b	ecome					1	T	
5.	industry Whether is effecti	r the sequence	ce of the cour	se in the pro	gramme							1
6.		r the sequen	ce of the topic	s in the cour	se is	T	40					
7.	100010000000000000000000000000000000000		ms of the load	on the stud	ents.	+					-	1
8.	Are the	course design	ned in relation								1	Г
9.	Does the	e institute pro to access stu	ovide enough udy materials	Martin 11070 (890 11							/	
10.	Is the cu	rriculum imp	lemented, car			T				7	1	
10.	facilities learning Is the cu inclined e range (2	e institute pro to access stu- rriculum imp towards emp	idy materials	for teaching reer oriented d skill develop ery Good:6,7	and and oment. ; Excellen			9n	ca		rre	
- 4	pr	enger	1	L (SKA				100	L	1	-	
				7	d	<u></u>		Sig	gnatu	ire		



THE OXFORD DENTAL COLLEGE

(Recognized by the Govt. of Karnataka, Affiliated to Rajiv Gandhi University of Health Sciences, Karnataka & Dental Council of India, New Delhi) Bommanahalli, Hosur Road, Bangalore - 560 068.

Ph: 080-61754680 Fax: 080 – 61754693E-mail:deandirectortodc@gmail.com Website: www.theoxford.edu

CHILDREN'S EDUCATION SOCIETY (Regd.)

THE OXFORD DENTAL COLLEGE

ized by the GOLO of Karnataka, Affiliated to Rajiv Gandhi University of Health Sciences, Karnataka Zamp; Recognised by Dental Council of lindis, New Delhi)

Bommanahalt, Insuur Road, Bangalore - 500 068,

Ph. 080-61754680 Fax: 080 - 61754693E mail/deandirectortodd@gmail.com

Website: www.theoxford.edu

Alumni Feedback on Curriculum - 20 15 - 16

Name of Alumni	Helinge Stalin	Program	105.
Year of Passing	2010	Current Occupation	
Contact No.	988628235	E-mail ID	Steff.
		E-mail ID	arch name @ great un

SI.No.		12	3			-	-	-	100
1.	Does the Institute involve Alumni in academic council meeting of the institution	-	3	4	5	6	-	8	9
2.	Whether the Curriculum offered is in relation to your current professional standards.								
3.	Whether the content of syllabus is sufficient to bridge the gap between academia and industry.						1		
4.	Whether the institute obtains alumni insights on syllabi content with global trends					1			
5.	Whether the institution is practicing latest Teaching and learning methodologies.					1			
6.	Whether the institute involves alumni in designing bridge courses				1	1			
7.	Whether the institute involves alumni in conducting program specific Industrial visits			1	1	1		1	
8.	Whether the institute involves alumni in offering industrial internships		1	1	1	1			1
9.	Whether the institute incorporates alumni inputs on latest industry requirements in designing add- on/certificate programs	1			1		L	1	
10.		+	+	+	+	-	1	-	_
11.	Whether the design of the course offered provides scope for extra learning or self-learning.	1	1	1	1	-	+	1	-
12.	Whether the Institute supports and contributes for overall development of students.	1	1	1	1	1		1	

**Scale range (2-9): Poor:2,3; Good:4,5; Very Good:6,7; Excellent: 8,9;

Any Suggestions: bone related BMES Aug Chairperson Grievance Redressal, Internal Complaint & Feedback Committee



THE OXFORD DENTAL COLLEGE

(Recognized by the Govt. of Karnataka, Affiliated to Rajiv Gandhi University of Health Sciences, Karnataka & Dental Council of India, New Delhi)

Bommanahalli, Hosur Road, Bangalore – 560 068.

Ph: 080-61754680 Fax: 080 – 61754693E-mail:deandirectortodc@gmail.com

Website: www.theoxford.edu

2017-18

SL. No.	Name of the programs
1.	TMD - Management and Orofacial Dry Needling - 30
2.	Orthognathic Surgery - 20
3.	New advances in anesthetic techniques -16
4.	Management of Endodontic Complications - 16
5.	Basic Implant Training Course - 08
6.	Implant Surgical Training Course - 07
7.	Basal Implant cortical Course - 08
8.	V-Invert Dentistry - 16
9.	3d Printing in Dental and Maxillofacial Prosthesis - 08
10.	Lingual Appliance System (Lingual Matrix) - 18
11.	Early Childhood Caries (ECC) - 24
12.	Cytopathology - An Insight into Non-invasive Diagnostic Technique- 25
13.	Successful Esthetic Restoration - 16
14.	Research Methodology - 44
15.	Special Stains in Diagnostic Histopathology - 26

PRINCIPAL
The Oxford Dental College
Bommanahalli, Hosur Road,
Bangalore - 560 068.

विद्या सर्वेत शोनते (हिर्मा । १९७४

CHILDREN'S EDUCATION SOCIETY (Regd.)

THE OXFORD DENTAL COLLEGE

(Recognized by the Govt. of Karnataka, Affiliated to Rajiv Gandhi University of Health Sciences, Karnataka & Recognised by Dental Council of India, New Delhi) Bommanahalli, Hosur Road, Bangalore – 560 068. Ph: 080-61754680 Fax: 080 – 61754693E-mail:deandirectortodc@gmail.com Website: www.theoxford.edu

3D Printing in Dental and Maxillofacial Prosthesis

Circular

Date: 08-09-2017

This is to inform that the Department of Prosthodontics and Crown & Bridge is conducting a program on "3D Printing in Dental & Maxillofacial Prosthesis" from 13/09/2017 to 20/09/2017.

Resource Person: Dr. S.V.M. Thirumurugan

Organisers: Department of Prosthodontics and Crown & Bridge.

Beneficiaries: 1st Year MDS of Department of Prosthodontics and Crown & Bridge.

Venue: 7th Floor, The Oxford Dental College

PRINCIPAL

The Oxford Dental College Bommanahalli, Hosur Road, Bangalore - 560 068.

Copy to:

1. All Departments HODs



THE OXFORD DENTAL COLLEGE

(Recognized by the Govt. of Karnataka, Affiliated to Rajiv Gandhi University of Health Sciences, Karnataka & Dental Council of India, New Delhi)

Bommanahalli, Hosur Road, Bangalore – 560 068.

Ph: 080-61754680 Fax: 080 – 61754693E-mail:deandirectortodc@gmail.com

Website: www.theoxford.edu

Activity Report

Title: 3D printing in dental and maxillofacial prosthesis

Objective: To understand the concept and techniques involved in 3D-printing.

Date: 13/09/2017 to 20/09/2017

Time: 10:00 am - 03:00 pm

Location: The Oxford Dental College, Bangalore

Organized by: Department of Prosthodontics, The Oxford Dental College

Audience: 3rd year MDS students of Department of Prosthodontics

Speaker: Dr. S.V.M Thirumurugan

Method adopted: Lecture, hands on experience and live demonstration

Materials used: Power point presentation, pamphlets, flyers, banner, back drop and

videos

Description: Dr. S.V.M Thirumurugan, 3D Healthcare Consultant, explains in detail about the concept of 3D-printing with their potential applications in medical and dental fields. He took sessions and lectures on how to replace or repair a damaged tooth using CAD designs, create an orthodontic model, crown, prosthesis, dentures, surgical tools etc. The main benefit which he explained was related to maxillofacial prosthesis, to produce exact shape, size and colour of MFP for trauma and cancer cases. Also, the main help with this technique was that dental and orthopaedic services are faster and more accurate. This course reviews the types of 3D printing technologies available and their various applications in dentistry in MFP surgery.

The Oxford Dental College Bommanahalli, Hosur Road, Bangalore - 560 068.

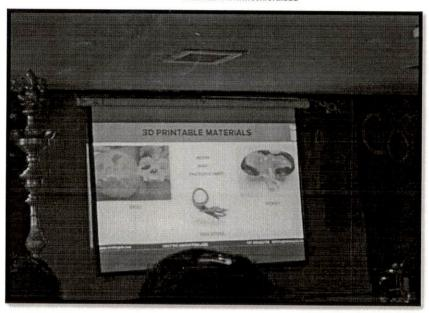


THE OXFORD DENTAL COLLEGE


(Recognized by the Govt. of Karnataka, Affiliated to Rajiv Gandhi University of Health Sciences, Karnataka & Dental Council of India, New Delhi)

Bommanahalli, Hosur Road, Bangalore – 560 068.

Ph: 080-61754680 Fax: 080 – 61754693E-mail:deandirectortodc@gmail.com Website: www.theoxford.edu



Seminar presentation on 3D - printing



Participants attending introductory lecture

Outcome Analysis – Total 8 students attended full program of six days to understand the concept and principles of 3D-printing.

Course Co-ordinator

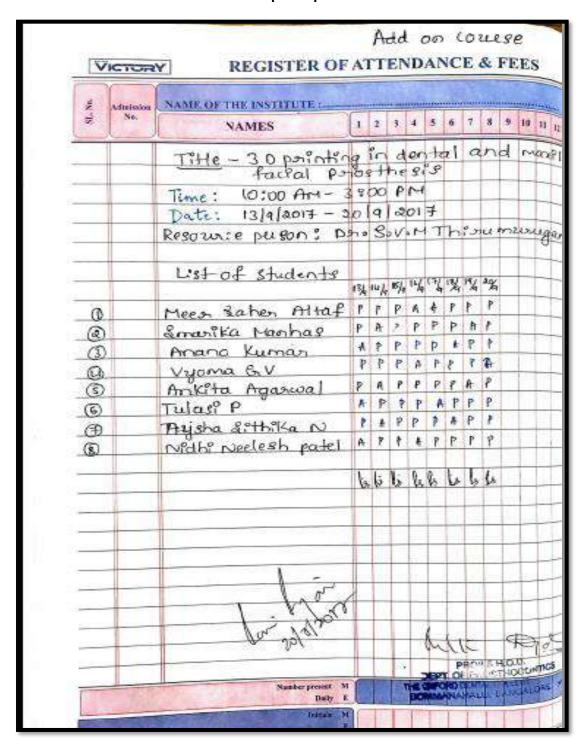
Professor & Head
Dept. of Prosthodontics and Crown & Bridge
The Oxford Dental College, Bangalore

THE OXFORD DENTAL COLLEGE

(Recognized by the Govt. of Karnataka, Affiliated to Rajiv Gandhi University of Health Sciences, Karnataka & Dental Council of India, New Delhi) Bommanahalli, Hosur Road, Bangalore - 560 068. Ph: 080-61754680 Fax: 080 - 61754693E-mail:deandirectortodc@gmail.com

Website: www.theoxford.edu

List of participants



क्रिक्ट प्रतिकास के का अभिनेता है।

CHILDREN'S EDUCATION SOCIETY (Regd.)

THE OXFORD DENTAL COLLEGE

(Recognized by the Govt. of Karnataka, Affiliated to Rajiv Gandhi University of Health Sciences, Karnataka & Dental Council of India, New Delhi)

Bommanahalli, Hosur Road, Bangalore – 560 068.

Ph: 080-61754680 Fax: 080 – 61754693E-mail:deandirectortodc@gmail.com

Website: www.theoxford.edu

Copies of Certificates issued



THE OXFORD DENTAL COLLEGE Bommanahalli, Hosur road, Bangalore



DEPARTMENT OF PROSTHODONTICS AND CROWN & BRIDGE

CERTIFICATE OF PARTICIPATION

This certificate is presented to

DR. Meer Saher Altaf

for actively participating in the Add-On Course on "3-D PRINTING IN DENTAL AND MAXILLOFACIAL PROSTHESIS" Porganized by Department of Prosthodontics and Crown & Bridge held at The Oxford Dental College.

Dr. MALATHI DAYALAN
PROF. & HOD

DEPARTMENT OF

PROSTHODONTIC;

DR. PRIYA SUBRAMANIAM DEAN & DIRECTOR THE OXFORD

DENTAL COLLEGE

विका सर्वत्र अगमते । हिस्से 1974

CHILDREN'S EDUCATION SOCIETY (Regd.)

THE OXFORD DENTAL COLLEGE (Recognized by the Govt. of Karnataka, Affiliated to Rajiv Gandhi University of Health Sciences,

Karnataka & mp; Recognised by Dental Council of India, New Delhi) Bommanahalli, Hosur Road, Bangalore – 560 068.

Ph: 080-61754680 Fax : 080 – 61754693E-mail:deandirectortodc@gmail.com Website: www.theoxford.edu

Lingual Appliance System (Lingual Matrix)

Circular

Date: 4/11/2017

This is to inform that the Department of Orthodontics and Dentofacial Orthopaedics is conducting a programme on "Lingual Matrix" at 9.00 am on 7/11/2017 to 11/11/2017.

Resource Person: Dr. Vani J

Organisers: Department of Orthodontics and Dentofacial Orthopaedics

Beneficiaries: Post graduate students of Orthodontics

Registration: on/before 7-11-2017

Venue: The Oxford Dental College.

Principal

Copy to:

1. All Departments HODs

PRINCIPAL

The Oxford Dental College

Bommanahalli, Hosur Road,

Bangalore - 560 068.



THE OXFORD DENTAL COLLEGE

(Recognized by the Govt. of Karnataka, Affiliated to Rajiv Gandhi University of Health Sciences, Karnataka & Recognised by Dental Council of India, New Delhi) Bommanahalli, Hosur Road, Bangalore – 560 068. Ph: 080-61754680 Fax: 080 – 61754693E-mail:deandirectortodc@gmail.com Website: www.theoxford.edu

Activity report

Title: Lingual matrix

Objective: To learn more about Lingual orthodontics.

Date:7/11/2017-11/11/2017

Time: 9.00 am to 3.00 pm

Location:4th floor Seminar Hall, Department of Orthodontics, The Oxford Dental

College

Organized by: Department of Orthodontics and Dentofacial Orthopaedics

Audience: PG students

Speaker: Dr. Vani J

Method Adopted: Lecture with Audio visual aids

Materials used: Power point presentation

Description: Department of Orthodontics and Dentofacial Orthopaedics of The Oxford Dental College had conducted an Add on course on "**Lingual Matrix**" for PG students. The proceedings of the session started off with a lecture by Dr. Vani J, Department of Orthodontics and Dentofacial Orthopaedics. The lecture varied on a variety of topics including, historical aspect, patient selection, lingual bracket positioning, and biomechanics. Feedback forms were given to participants, to evaluate the success of the program as well as grading the participants.

PRINCIPAL

The Oxford Dental College
Bommanahalli, Hosur Road,
Bangalore - 560 068.




THE OXFORD DENTAL COLLEGE

(Recognized by the Govt. of Karnataka, Affiliated to Rajiv Gandhi University of Health Sciences, Karnataka & Dental Council of India, New Delhi)

Bommanahalli, Hosur Road, Bangalore – 560 068.

Ph: 080-61754680 Fax : 080 – 61754693E-mail:deandirectortodc@gmail.com Website: www.theoxford.edu





Lecture given by Dr. Vani on lingual orthodontics

Outcome Analysis -

The Add on course conducted for PG students was a great success, and students were able to learn about lingual matrix which will help in their clinical practice.

Course Coordinator

प्रविधा सर्वव शोभते हैं।

CHILDREN'S EDUCATION SOCIETY (Regd.)

THE OXFORD DENTAL COLLEGE

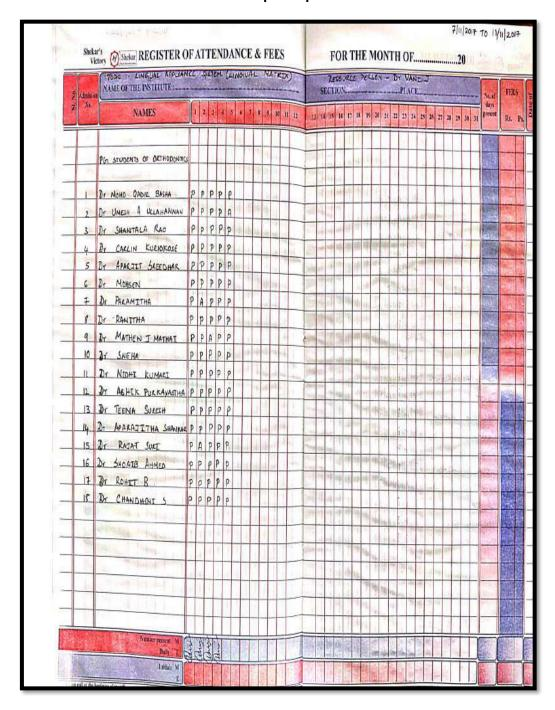
(Recognized by the Govt. of Karnataka, Affiliated to Rajiv Gandhi University of Health Sciences, Karnataka & Pecognised by Dental Council of India, New Delhi)

Bommanahalli, Hosur Road, Bangalore – 560 068.

Ph: 080-61754680 Fax: 080 – 61754693E-mail:deandirectortodc@gmail.com

Website: www.theoxford.edu

List of participants





THE OXFORD DENTAL COLLEGE

(Recognized by the Govt. of Karnataka, Affiliated to Rajiv Gandhi University of Health Sciences, Karnataka & Phi: Recognised by Dental Council of India, New Delhi)

Bommanahalli, Hosur Road, Bangalore – 560 068.

Ph: 080-61754680 Fax: 080 – 61754693E-mail:deandirectortodc@gmail.com

Website: www.theoxford.edu

Copies of Certificates issued





THE OXFORD DENTAL COLLEGE

Department of Orthodontics and Dentofacial Orthopaedics

Certificate of A preciation

Preented to

Dr . Vani J

for presenting the Certification Course on 'Lingual matrix' from 7/11/2017-11/11/2017 held at The Oxford Dental College, Bangalore.

Dr. Priya Subramaniam PRINCIPAL السال

Dr Shendre Shrikant
COURSE CO-ORDINATOR

Tour Hay arting

CHILDREN'S EDUCATION SOCIETY (Regd.)

THE OXFORD DENTAL COLLEGE

(Recognized by the Govt. of Karnataka, Affiliated to Rajiv Gandhi University of Health Sciences, Karnataka & Dental Council of India, New Delhi)

Bommanahalli, Hosur Road, Bangalore – 560 068.

Ph: 080-61754680 Fax: 080 – 61754693E-mail:deandirectortodc@gmail.com

Website: www.theoxford.edu

Special Stains in Diagnostic Histopathology

Circular

Date: 25-10-2017

This is to inform that the Department of Oral Pathology is conducting Add on course on "Special stains in Diagnostic Histopathology from 8/11/2017-14/11/2017

Resource Person: Dr. Saleha Jamadar

Organizers: Department of Oral Pathology and Microbiology

Beneficiaries: OMR, Oral Path, OMFS PGs

Venue: The Oxford Dental College

Copy to:

1. All Departments HODs

Principal
PRINCIPAL
The Oxford Dental College
Bommanahalli, Hosur Road,
Bangalore - 560 068.



THE OXFORD DENTAL COLLEGE

(Recognized by the Govt. of Karnataka, Affiliated to Rajiv Gandhi University of Health Sciences, Karnataka & Delhi)

Bommanahalli, Hosur Road, Bangalore – 560 068.

Ph: 080-61754680 Fax: 080 – 61754693E-mail:deandirectortodc@gmail.com

Website: www.theoxford.edu

Activity Report

Title: Special stains in Diagnostic Histopathology

Objectives:

> To demonstrate and train PG students in special stains used in the clinical laboratory

To train students on interpretation of special stains and their uses in Diagnosing Pathology

Date: 8/11/2017-14/11/2017

Time: 9.00 am - 3.00 pm

Location: The Oxford Dental College, Bangalore

Organized by: Department of Oral Pathology and Microbiology

Audience: OMR, Oral Path, OMFS PGs

Speaker: Dr. Saleha Jamadar

Method adopted: Lecture, hands on experience and live demonstration

Materials used: Power point presentation, pamphlets, flyers, banner, back drop and

videos

Description:

The Department of Oral Pathology, Oxford Dental College conducted an Add on course on "Special stains in Diagnostic Histopathology" from 8/11/2017-14/11/2017. Special stains describe a large number of alternative staining techniques and histo-chemical procedures that are used in situations where H&E cannot provide all the information needed by a pathologist or researcher. A total of 26 PG students from Oxford Dental College were educated on Special stains in Histology, interpretation and Diagnostic application. The scientific session was conducted by Dr. Saleha Jamadar. Different connective tissue stains, stains for mucins and stains for hard tissues were conversed. The application of all these stains in identification and diagnosis of various Oral lesions was discussed. Also, blood cell morphology and stains for peripheral and cytological smears were included in the sessions.

During the course, students actively participated and successfully completed the course and the session ended with positive feedback of all the participants. This was followed by the Valedictory function. The proceedings of the course ended on 14/11/2017. The Organizing committee by Department of Oral Pathology and students who participated were appreciated for all the efforts put to make the event a great success.

PRINCIPAL
The Oxford Dental College
Bommanahalli, Hosur Road,
Bangalore - 560 068.

lugs





THE OXFORD DENTAL COLLEGE

(Recognized by the Govt. of Karnataka, Affiliated to Rajiv Gandhi University of Health Sciences, Karnataka & Dehtal Council of India, New Delhi)

Bommanahalli, Hosur Road, Bangalore – 560 068.

Ph: 080-61754680 Fax : 080 – 61754693E-mail:deandirectortodc@gmail.com Website: www.theoxford.edu



Lecture on Special stains



Slide demonstration of different special stains



THE OXFORD DENTAL COLLEGE

(Recognized by the Govt. of Karnataka, Affiliated to Rajiv Gandhi University of Health Sciences, Karnataka & Dental Council of India, New Delhi)

Bommanahalli, Hosur Road, Bangalore – 560 068.

Ph: 080-61754680 Fax: 080 – 61754693E-mail:deandirectortodc@gmail.com

Website: www.theoxford.edu

Outcome Analysis – The PG students gained knowledge of the basics of special stains in Histology and tissue detection of the same. They were demonstrated a variety of staining methods and they also appreciated the visualization of various components of a tissue and their application in Diagnosis.

Annexures:

- 1. Committee Meeting Minutes copy extract
- 2. Circular copy
- 3. Program details copy
- 4. Certificate copy
- 5. Attendance register extract
- 6. Study Material copy (Soft & Hard)

Course Co-ordinator

प्रदेश में किया सर्वेव शोभते (

CHILDREN'S EDUCATION SOCIETY (Regd.)

THE OXFORD DENTAL COLLEGE

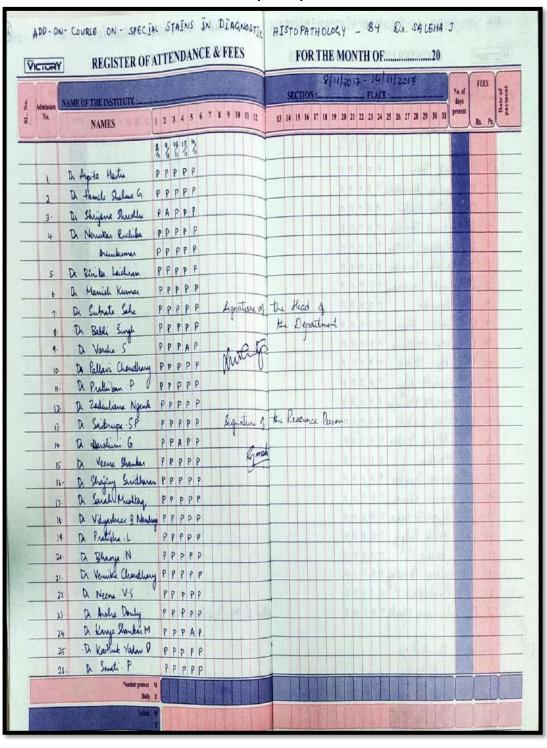
(Recognized by the Govt. of Karnataka, Affiliated to Rajiv Gandhi University of Health Sciences, Karnataka & Pecognised by Dental Council of India, New Delhi)

Bommanahalli, Hosur Road, Bangalore – 560 068.

Ph: 080-61754680 Fax: 080 – 61754693E-mail:deandirectortodc@gmail.com

30-61754680 Fax : 080 – 61754693E-mail:deandirectortodc@ Website: www.theoxford.edu

List of participants





THE OXFORD DENTAL COLLEGE

(Recognized by the Govt. of Karnataka, Affiliated to Rajiv Gandhi University of Health Sciences, Karnataka & mp; Recognised by Dental Council of India, New Delhi) Bommanahalli, Hosur Road, Bangalore - 560 068. Ph: 080-61754680 Fax : 080 – 61754693E-mail:deandirectortodc@gmail.com Website: www.theoxford.edu

Feedback forms

G		16	the Govt. of Kerneti errutake Samp: Reco Bommen 0-c1754680 Fee - DE	aka, Affiliated to Roj agnised by Deotal C saholii, Florur Road,	L COLLEGE is Gandhi University of ouncil of India, New D Bangalore - 560 056 lideandirectortodologi ontieda	elly)		oces,				
		111221	A CHARLES		culum - 20 <u>11</u>	17						
Faculty Departs	-		madic		60) ation		P	y b	8	H	ea	d
Si.No.			Questi	ons		2	3	4	5 6	7	8	9
1,			e encourage	faculty partic		Ť	Ť			D		
			nic and exam n syllabus are			+	Н	+	+		Н	
2.	progra	mme outo	ome.		N.E.					V		
3.	curricu	ilum.		NEW YORK	opics into the					V		
4.	indust	ry ready	n designed h	17.5		L				L	V	
5.	is effe	ctive.	P. Constitution		e programme	L				V		
6.	effecti	ve.	vence of the	a extraor constr					1		1	
8.	Are th	e course d	terms of the esigned in re			t	-			T		Ī
9,	Does t faciliti learnii	he institut es to acces	e provide end s study mate	ough online/ rials for teac	offline hing and				V	1		
10.	Is the	curriculum ed towards	implemente employabilit	d, career ori	ented and evelopment.		20			1		
	ggestio		12,3; Good:4	40 EV	d:6,7; Exceller Lod gwt//A	4.	i d	Pars.	natur L	K		8
						Feed	back	Comr	mal C	0mp)	laleg	4



THE OXFORD DENTAL COLLEGE

(Recognized by the Govt. of Karnataka, Affiliated to Rajiv Gandhi University of Health Sciences, Karnataka & Dental Council of India, New Delhi) Bommanahalli, Hosur Road, Bangalore - 560 068.

Ph: 080-61754680 Fax : 080 – 61754693E-mail:deandirectortodc@gmail.com Website: www.theoxford.edu

CHILDREN'S EDUCATION SOCIETY (Regd.) THE OXFORD DENTAL COLLEGE



Any Suggestions:

load by the Govt, of Karnajaka, Affiliated to Rajin-Gandhi University of Health Sciences, Karnataka & Recognised by Dental Council of India, New Delhii Bommanahalli, Hosur Road, Bangalore – 560 068. Ph: 080-61754680 Fax: 680 - 617546991 - mail ideandirectortodo@gmail.com Website: www.theoxford.edu

Students Feedback on Curriculum - 2016-17.

Student Name	JAKSHMI VISWAM	USN	1604824	
Program	BDS	Year	2016-17	

SI.No.	Questions	2	3	4	5	6	7	8	9
1.	Whether Institute adheres to the university academic calendar.							1	
2.	Whether course learning outcomes are oriented.					/	-		
3.	Whether Add-On/Certification courses are conducted every year.				-				1
4.	Whether Enrichment/Value Added courses are conducted every year						1		
5.	Whether the institution is practicing latest Teaching and learning methodologies through interdepartmental training.		2					1	
6.	Whether the institution teaches subjects in sequence.				/				
7.	Whether the institution provide details of study materials before/after completion of course.								1
8.	Whether field visit conducted are in relevance with program.						1		
9.	Does the institution organize enough Industry internship programs.				1				
10.	To what extent are industrial visits useful.					1			
11.	Practical Knowledge gained during Internship/Field Visit/Industry Visit.							/	
12.	Impact of Courses learnt into Real- life application.						1		
13.			/						
14.	Midcourse improvement facilities provision.						V		
15.	Remedial drill for slow learners initiated	1				-			1
16.	Student centric and experiential learning							1	
17.	Effective mentorship provided		9				V		

**Scale range (2-9): Poor:2,3; Good:4,5; Very Good:6,7; Excellent:8,9.

Signature of the student
Cheirpersen AU
Grievance Redressal, Internal Semiplaint &





THE OXFORD DENTAL COLLEGE

(Recognized by the Govt. of Karnataka, Affiliated to Rajiv Gandhi University of Health Sciences, Karnataka & Dental Council of India, New Delhi) Bommanahalli, Hosur Road, Bangalore - 560 068.

Ph: 080-61754680 Fax: 080 - 61754693E-mail:deandirectortodc@gmail.com Website: www.theoxford.edu

CHILDREN'S EDUCATION SOCIETY (Regd.)

THE OXFORD DENTAL COLLEGE

d by the Govt. of Karnataka, Affiliated to Rajiv Gandhi University of Health Sciences, Karnataka & Dental Council of India, New Delhi) Bommanahalli, Hosur Road, Bangalore – 560 068. Ph: 080-61754680 Fax: 080 - 61754693; -malideandirectortodosigmail.com Website: www.theoxford.edu

Employer Feedback on Curriculum - 2016-17

Name of Employer	Dr Shipa Shice	Designation	10
Contact No.	99808 40073	F I see	READER
Company	11800 40015	E-mail ID	Shilfa Keisig agmail u

SI.No.	Questions	2	3		-	-		1	
1.	Does the institute involve employer in academic council meeting of the institution	-	3	4	5	6	7	8	9
2.	Whether the curriculum offered is in relation to your current professional standards?	-					-	/	
3.	Whether the content of syllabus is sufficient to bridge the gap between academia and industry								
4.	Whether the institute obtains employer insights on syllabi content with global trends				1	1			
5.	Whether the institute involves employer in designing bridge courses		1	1	1	1	1	1	
6.	Whether the institute involves employer in conducting program specific industrial visits	1	+	1	+		1	+	
7.	Whether the institute involves employer in offering industrial internships		1	1	1	+		+	
8.	Whether the institute incorporates employer inputs on latest industry requirements in designing add- on/certificate programs		1	1			,	/	
9.	Does employer mentor for student projects	+	+	-	+	-		-	
10.	Whether the design of the course offered provides scope for extra learning or self-learning.	1	1	1	1	1	1	1	-

**Scale range (2-9): Poor:2,3; Good:4,5; Very Good:6,7; Excellent: 8,9;

Any Suggestions:

Chairperson Grievance Redressal, Internal Complaint & Feedback Committee

Seal & Signature

Grievance Redro 25 heer to 12 complaint & Feedback constraint & LORZ

Mobile: 99808 AUT :



THE OXFORD DENTAL COLLEGE

(Recognized by the Govt. of Karnataka, Affiliated to Rajiv Gandhi University of Health Sciences, Karnataka & Dental Council of India, New Delhi)

Bommanahalli, Hosur Road, Bangalore – 560 068.

Ph: 080-61754680 Fax: 080 – 61754693E-mail:deandirectortodc@gmail.com

Website: www.theoxford.edu

2018-19

SL. No.	Name of the programs		
1.	Tobacco Cessation Counselling - 20		
2.	Orthognathic Surgery - 22		
3.	Basic Life Support - 57		
4.	"Recent trends in Post Endodontic Restoration".		
5.	Predictable Endodontics with New NITI Files - 24		
6.	Basic Implantology Course - 08		
7.	Basic Implant Training Course - 08		
8.	Surgical implant training on patient		
9. Basal and Cortal Implantology Course - 07			
10.	Esthetic - Discovery Enroute to Newer Technology - 16		
11.	1. Dental Photography - 20		
12.	12. Diagnostic Aids in Dental Caries - 19		
13.	13. 7 Early Childhood Caries (ECC) - 27		
14.	Immunohistochemistry - Markers of Tumor Differentiation - 24		
15.	Special Stains in Diagnostic Histopathology - 20		
16.	Health Economics - 13		
17. Post-Endodontic Restorations - 16			

Dean and Director
The Oxford Dental College, Bommnahalli
Hosur Road Bengaluru - 560 068

(Reco

CHILDREN'S EDUCATION SOCIETY (Regd.)

THE OXFORD DENTAL COLLEGE

(Recognized by the Govt. of Karnataka, Affiliated to Rajiv Gandhi University of Health Sciences, Karnataka & Amp; Recognised by Dental Council of India, New Delhi)

Bommanahalli, Hosur Road, Bangalore – 560 068.

Ph: 080-61754680 Fax: 080 – 61754693E-mail:deandirectortodc@gmail.com

Website: www.theoxford.edu

Predictable Endodontics with New NITI Files

Circular

Date: 24-11-2018

This is to inform that the Department of Conservative Dentistry and Endodontics will be conducting an add on course programme for post-graduate students by Dr.

Jayshree Hedge and Dr. Srirekha, on "Predictable Endodontics with new nickel titanium files". The program will be held on 27/11/2018 to 01/12/2018.

Resource person: Dr. Jayshree Hedge and Dr. Srirekha A

Organizers: Department of Conservative Dentistry and Endodontics.

Beneficiaries: Post graduate students.

Venue: lecture: Dental College Auditorium

Hands on: PCO lab (5th floor)

Time: 9.00 am- 3.00 pm

Note: participants have to get their own Light cure unit, composite instruments, burs & chip blower.

Program schedule:

Days	Time	Activity
1	09.00 am - 10.30 am	Registration, Inauguration, Welcome address
	10.30 am - 11.00 am	Tea break
	11.00 am - 12.30 pm	Lecture by Dr. Jayshree Hedge
	12.30 pm - 1.30 pm	Lunch
	1.30 pm - 03.00 pm	Discussion
2	09.00 am - 10.45 am	Lecture by Dr. Srirekha
	10.30 am - 11.00 am	Tea break
	11.15 am - 12.30 pm	Recent advances by Dr. Jayshree Hedge
	12.30 pm - 1.30 pm	Lunch
	1.30 pm - 03.00 pm	Discussion
3	09.00 am - 10.30 am	Demonstration and Explanation on extracted teeth
		by Dr. Jayshree Hedge
	10.30 am - 11.00 am	Tea break
	11.00 am - 12.30 am	Demonstration and Explanation Dr. Srirekha
	12.30 pm - 1.30 pm	Lunch
	1.30 pm - 03.00 pm	Discussion



THE OXFORD DENTAL COLLEGE

(Recognized by the Govt. of Karnataka, Affiliated to Rajiv Gandhi University of Health Sciences, Karnataka & Dental Council of India, New Delhi) Bommanahalli, Hosur Road, Bangalore – 560 068.

Ph: 080-61754680 Fax: 080 – 61754693E-mail:deandirectortodc@gmail.com Website: www.theoxford.edu

4	09.00 am - 10.30 am	Hands on for post graduate students on extracted teeth
	10.30 am - 11.00 am	Tea break
	11.00 am - 12.30 pm	Hands on for post graduate students on extracted teeth
	12.30 pm - 1.30 pm	Lunch
	1.30 am - 3.00 pm	Discussion
5	09.00 am - 10.30 am	Hands on for post graduate students on patients
	10.30 am - 11.00 am	Tea break
	11.00 am - 12.30 pm	Hands on for post graduate students on patients
	12.30 pm - 1.30 pm	Lunch
	01.30 pm - 3.00 pm	Vote of thanks followed by distribution of
		certificates

_

Prof. and HOD

Dean & Director

Dean and Director
The Oxford Dental College, Bommnahalli
Hosur Road Bengaluru - 560 068

Copy to:

1. All departments HODs



THE OXFORD DENTAL COLLEGE

(Recognized by the Govt. of Karnataka, Affiliated to Rajiv Gandhi University of Health Sciences, Karnataka & Delhi)

Bommanahalli, Hosur Road, Bangalore – 560 068.

Ph: 080-61754680 Fax: 080 – 61754693E-mail:deandirectortodc@gmail.com

Website: www.theoxford.edu

Activity Report

Title: Predictable endodontics with new NiTi files

Objective: To introduce and train post graduate students to new NiTi files for a more

successful endodontic treatment

Date: 27-11-2018 to 1-12-2018

Time: 9.00 am - 3.00 pm

Location: Lecture: Auditorium, The Oxford Dental College, Bangalore

Hands on: Preclinical laboratory, 5th floor

Organized by: Department of Conservative Dentistry & Endodontics

Audience: Post graduate students

Speaker: Dr. Jayshree and Dr. Srirekha

Method adopted: Lecture, hands on experience and live demonstration

Materials used: Power point presentation, pamphlets, flyers, banner, back drop and

videos

Description:

The Department conducted an add on course for post-graduate students of Department of Conservative dentistry and Endodontics. The lecture, demonstration and hands were given by Dr. Jayshree and Dr. Srirekha A on the topic: -

"Predictable Endodontics with New NiTi files"

Total 16 post graduates from Department of Conservative Dentistry and Endodontics, assembled at 8:45 AM at The Department of Conservative Dentistry and Endodontics for Registration. The program started at 9:00 AM in the College Auditorium, with Dr. Champa giving a brief introduction about the programs in the following days followed by tea break at 11-30. A lecture on "Rotary systems" by Dr Srirekha. Post lunch there was a Lecture delivered by Dr Jayshree on "Evolution of Nickel titanium instruments". Day 2 started with a lecture on "NiTi metallurgy" by Dr. Srirekha, followed by tea break. Dr. Jayshree spoke about "Different New rotary systems", followed by a talk on lunch. There was a discussion towards the end of the day. Day 3 started with Predictable endodontics with new NiTi files by Dr. Jayshree. After a short tea break, a demonstration and explanation about techniques of using rotary systems by Dr. Jayshree. Then following lunch there was discussion with the students. Day 4 and Day 5 consisted of hands on for post graduate students for better understanding. The program and the day ended by vote of thanks and distribution of certificates to the attendees.





THE OXFORD DENTAL COLLEGE

(Recognized by the Govt. of Karnataka, Affiliated to Rajiv Gandhi University of Health Sciences, Karnataka & Person Recognised by Dental Council of India, New Delhi)

Bommanahalli, Hosur Road, Bangalore – 560 068.

Ph: 080-61754680 Fax: 080 – 61754693E-mail:deandirectortodc@gmail.com



Dr. Jayshree Presenting a lecture to the audience



Dr. Jayshree giving a demonstration to the audience



THE OXFORD DENTAL COLLEGE

(Recognized by the Govt. of Karnataka, Affiliated to Rajiv Gandhi University of Health Sciences, Karnataka & Dental Council of India, New Delhi)

Bommanahalli, Hosur Road, Bangalore – 560 068.

Ph: 080-61754680 Fax: 080 – 61754693E-mail:deandirectortodc@gmail.com

Website: www.theoxford.edu



Dr. Jayshree explaining the use of rotary files to the post graduate students

Outcome Analysis - Total of 24 post graduate students attended the add on course on "Predictable Endodontics with New NiTi files", organized by Department of Conservative Dentistry. The students were briefed about the various new NiTi rotary systems and were trained to use rotary systems for achieving a successful endodontic treatment.

Course Co-ordinator Professor & Head

Dept. of Conservative Dentistry & Endodontics
The Oxford Dental College, Bangalore

कि प्राप्त करें के अभिनेत

CHILDREN'S EDUCATION SOCIETY (Regd.)

THE OXFORD DENTAL COLLEGE

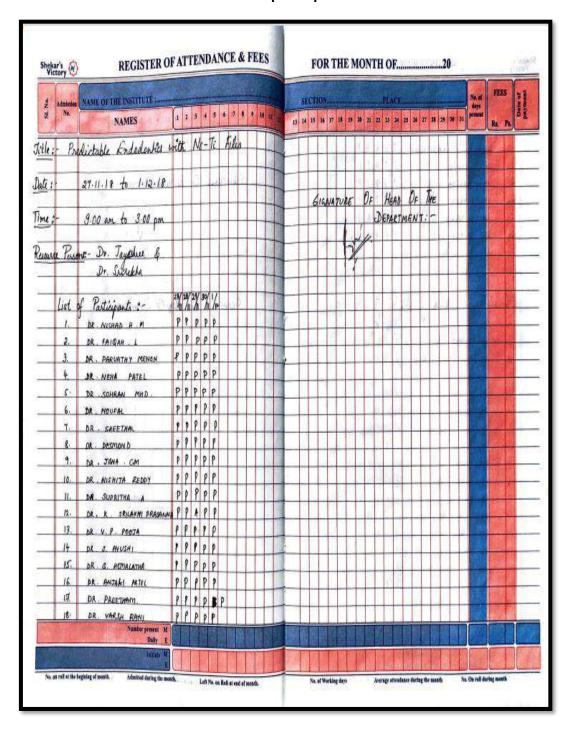
(Recognized by the Govt. of Karnataka, Affiliated to Rajiv Gandhi University of Health Sciences, Karnataka & Pecognised by Dental Council of India, New Delhi)

Bommanahalli, Hosur Road, Bangalore – 560 068.

Ph: 080-61754680 Fax: 080 – 61754693E-mail:deandirectortodc@gmail.com

Website: www.theoxford.edu

List of participants



DOETY PRODUCTION OF THE PRODUC

College, Bangalore

CHILDREN'S EDUCATION SOCIETY (Regd.)

THE OXFORD DENTAL COLLEGE

(Recognized by the Govt. of Karnataka, Affiliated to Rajiv Gandhi University of Health Sciences, Karnataka & Dental Council of India, New Delhi)

Bommanahalli, Hosur Road, Bangalore – 560 068.

Ph: 080-61754680 Fax: 080 – 61754693E-mail:deandirectortodc@gmail.com

Website: www.theoxford.edu

Copies of Certificates issued



Dentistry And Endodontics

Dentistry And Endodontics

विद्या मध्य शामत

CHILDREN'S EDUCATION SOCIETY (Regd.)

THE OXFORD DENTAL COLLEGE

(Recognized by the Govt. of Karnataka, Affiliated to Rajiv Gandhi University of Health Sciences, Karnataka & Amp; Recognised by Dental Council of India, New Delhi)

Bommanahalli, Hosur Road, Bangalore – 560 068.

Ph: 080-61754680 Fax: 080 – 61754693E-mail:deandirectortodc@gmail.com

Website: www.theoxford.edu

Diagnostic Aids in Dental Caries

Circular

Date:10 /09/2018

This is to inform that the Department of Paediatric and Preventive Dentistry is conducting a webinar on "Diagnostic Aids in Dental Caries" for PG students and faculty from 10th - 14th September 2018 at 9:30 am

Resource person: Dr Arshiya Shakir (Speaker)

Organizers: Department of Paediatric and Preventive Dentistry

Beneficiaries: All Post Graduate students and faculty

Venue: Seminar Hall

Registration: On or before 10th September. (Contact Dr. Madhusudhan)



THE OXFORD DENTAL COLLEGE

(Recognized by the Govt. of Karnataka, Affiliated to Rajiv Gandhi University of Health Sciences,
Karnataka & Dental Council of India, New Delhi)

Bommanahalli, Hosur Road, Bangalore – 560 068.

Ph: 080-61754680 Fax: 080 – 61754693E-mail:deandirectortodc@gmail.com

Website: www.theoxford.edu

Activity Report

Title: Diagnostic aids in dental caries

Objective: To help students understand the concept of dental caries and its

management in children in clinical practice.

Date: 10/09/2018 - 14/09/2018

Time: 9:30 am

Location: 3rd BDS classroom 7th floor

Organized by: Department of Pediatric and preventive dentistry

Audience: BDS and MDS students, The Oxford Dental College

Speaker: Dr. Arshiya Shakir, Senior lecturer, Department of Pediatric and preventive

dentistry

Method Adopted: Lecture with Audio visual aids

Materials used: Power point presentation

Description: Department of Paediatric and preventive dentistry of The Oxford Dental College had conducted a Add on course on "**Diagnostic aids in dental caries**" BDS and MDS students on September 10th 2018. The proceedings of the session started off with a lecture by Dr. Arshiya Shakir, Senior lecturer, Department of Paediatric and preventive dentistry. The lecture varied on a variety of topics. About 46 students attended the programme. Question answer sessions were held after each programme. Feedback forms were given to participants, to evaluate the success of the program as well as grading the participants.




THE OXFORD DENTAL COLLEGE

(Recognized by the Govt. of Karnataka, Affiliated to Rajiv Gandhi University of Health Sciences, Karnataka & Dental Council of India, New Delhi)

Bommanahalli, Hosur Road, Bangalore – 560 068.

Ph: 080-61754680 Fax: 080 – 61754693E-mail:deandirectortodc@gmail.com Website: www.theoxford.edu



Outcome Analysis -

The add on course conducted for BDS and MDS students was a great success, and students were able to learn about topic which will help in their future with clinical practice and curriculum.

Course Co-ordinator

Signature of HOD

Professor & Head

Dept. of Pediatric & Preventive Dentistry

The Oxford Dental College, Bangalore



THE OXFORD DENTAL COLLEGE

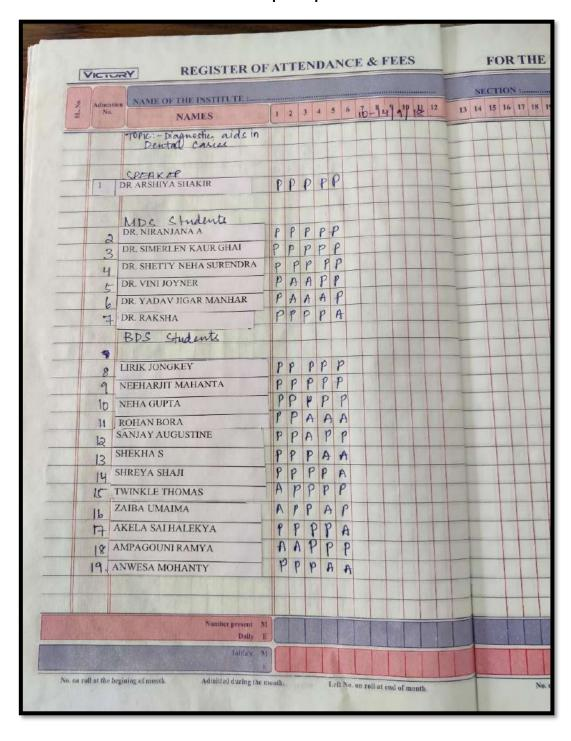
(Recognized by the Govt. of Karnataka, Affiliated to Rajiv Gandhi University of Health Sciences, Karnataka & Pecognised by Dental Council of India, New Delhi)

Bommanahalli, Hosur Road, Bangalore – 560 068.

Ph: 080-61754680 Fax: 080 – 61754693E-mail:deandirectortodc@gmail.com

Website: www.theoxford.edu

List of participants



क्षेत्र प्राप्त स्थान के स्था

CHILDREN'S EDUCATION SOCIETY (Regd.)

THE OXFORD DENTAL COLLEGE

(Recognized by the Govt. of Karnataka, Affiliated to Rajiv Gandhi University of Health Sciences, Karnataka & Dental Council of India, New Delhi)

Bommanahalli, Hosur Road, Bangalore – 560 068.

Ph: 080-61754680 Fax: 080 – 61754693E-mail:deandirectortodc@gmail.com

Website: www.theoxford.edu

Copies of Certificates issued



विका सर्वेष शासते |

CHILDREN'S EDUCATION SOCIETY (Regd.) THE OXFORD DENTAL COLLEGE

(Recognized by the Govt. of Karnataka, Affiliated to Rajiv Gandhi University of Health Sciences, Karnataka & Amp; Recognised by Dental Council of India, New Delhi)

Bommanahalli, Hosur Road, Bangalore – 560 068.

Ph: 080-61754680 Fax: 080 – 61754693E-mail:deandirectortodc@gmail.com

Website: www.theoxford.edu

7 Early Childhood Caries (ECC)

Circular

Date:28/12/2018

This is to inform that the Department of Paediatric and Preventive Dentistry is conducting a webinar on "Early Childhood Caries" for PG students and faculty from 7th - 11th January 2019 at 9:30 am

Resource person: Dr Swati Manohar (Speaker)

Organizers: Department of Paediatric and Preventive Dentistry

Beneficiaries: All Post Graduate students and faculty

Venue: Seminar Hall

Registration: On or before 7th Jan. (Contact Dr. Arshiya Shakir)

विद्या मध्य भोभते (Estd 1974

CHILDREN'S EDUCATION SOCIETY (Regd.)

THE OXFORD DENTAL COLLEGE

(Recognized by the Govt. of Karnataka, Affiliated to Rajiv Gandhi University of Health Sciences, Karnataka & Delhi)

Bommanahalli, Hosur Road, Bangalore – 560 068.

Ph: 080-61754680 Fax: 080 – 61754693E-mail:deandirectortodc@gmail.com

Website: www.theoxford.edu

Activity Report

Title: Early Childhood Caries

Objective: To help students understand the concept of dental caries and its

management in children in clinical practice.

Date: 07/01/2019 - 11/01/2019

Time: 9:30 am

Location: 3rd BDS classroom 7th floor

Organized by: Department of Pediatric and preventive dentistry

Audience: BDS and MDS students, The Oxford Dental College

Speaker: Dr. Swati Manohar, Senior Lecturer, Department of Pediatric and

Preventive Dentistry

Method Adopted: Lecture with Audio visual aids

Materials used: Power point presentation

Description: Department of Paediatric and preventive dentistry of The Oxford Dental College had conducted a Value-added course on "Early Childhood Caries" BDS and MDS students on 7th January 2019. The proceedings of the session started off with a lecture by Dr. Swati Manohar, Senior Lecturer, Department of Paediatric and preventive dentistry. The lecture varied on a variety of topics. About 27 students attended the programme. Question answer sessions were held after each programme. Feedback forms were given to participants, to evaluate the success of the program as well as grading the participants.



THE OXFORD DENTAL COLLEGE

(Recognized by the Govt. of Karnataka, Affiliated to Rajiv Gandhi University of Health Sciences, Karnataka & Dental Council of India, New Delhi)

Bommanahalli, Hosur Road, Bangalore – 560 068.

Ph: 080-61754680 Fax : 080 – 61754693E-mail:deandirectortodc@gmail.com Website: www.theoxford.edu



Outcome Analysis -

The add on course conducted for BDS and MDS students was a great success, and students were able to learn about topic which will help in their future with clinical practice and curriculum.

Course Co-ordinator

Pedodontics HOD

Professor & Head

Dept. of Pediatric & Preventive Dentistry
The Oxford Dental College, Bangalore

क्रिका सर्वत्र शोभते ()

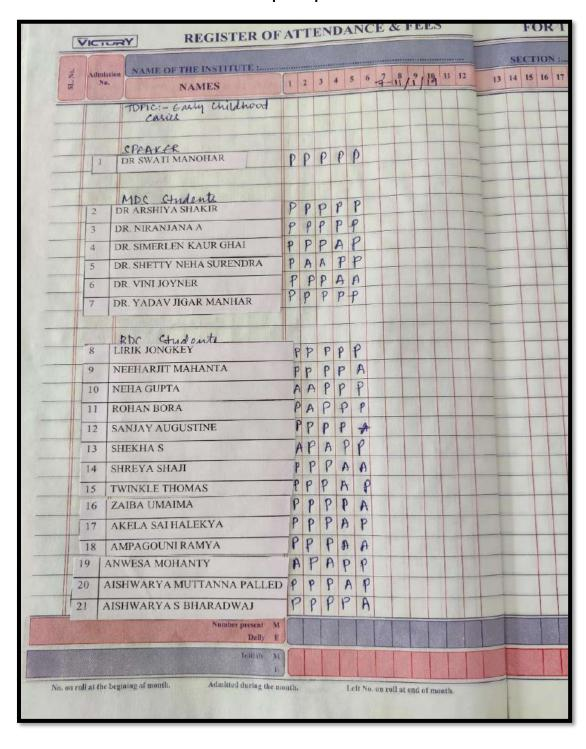
CHILDREN'S EDUCATION SOCIETY (Regd.)

THE OXFORD DENTAL COLLEGE

(Recognized by the Govt. of Karnataka, Affiliated to Rajiv Gandhi University of Health Sciences, Karnataka & Recognised by Dental Council of India, New Delhi) Bommanahalli, Hosur Road, Bangalore – 560 068.

Ph: 080-61754680 Fax : 080 – 61754693E-mail:deandirectortodc@gmail.com Website: www.theoxford.edu

List of participants



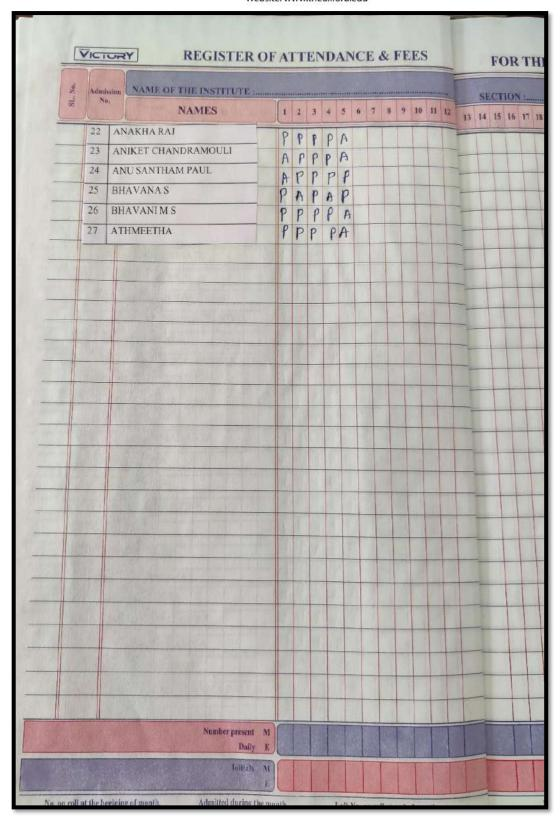


THE OXFORD DENTAL COLLEGE

(Recognized by the Govt. of Karnataka, Affiliated to Rajiv Gandhi University of Health Sciences, Karnataka & Ecognised by Dental Council of India, New Delhi)

Bommanahalli, Hosur Road, Bangalore – 560 068.

Ph: 080-61754680 Fax: 080 – 61754693E-mail:deandirectortodc@gmail.com Website: www.theoxford.edu



क्षेत्र इंग्लेस क्षेत्र के स्वर्ध के स्वर्य क

CHILDREN'S EDUCATION SOCIETY (Regd.)

THE OXFORD DENTAL COLLEGE

(Recognized by the Govt. of Karnataka, Affiliated to Rajiv Gandhi University of Health Sciences, Karnataka & Pecognised by Dental Council of India, New Delhi)

Bommanahalli, Hosur Road, Bangalore – 560 068.

Ph: 080-61754680 Fax: 080 – 61754693E-mail:deandirectortodc@gmail.com

Website: www.theoxford.edu

Copies of Certificates issued





THE OXFORD DENTAL COLLEGE

(Recognized by the Govt. of Karnataka, Affiliated to Rajiv Gandhi University of Health Sciences, Karnataka & Dental Council of India, New Delhi) Bommanahalli, Hosur Road, Bangalore - 560 068. Ph: 080-61754680 Fax: 080 – 61754693E-mail:deandirectortodc@gmail.com

Website: www.theoxford.edu

Feedback forms

िवाका सर्वाव अगिताने [

CHILDREN'S EDUCATION SOCIETY (Regd.)

THE OXFORD DENTAL COLLEGE

(Recognized bythe Govt, of Karnataka, Affiliated to Rajiv Gandhi University of Health Sciences, Karnataka & Amp; Recognized by Dental Council of India, New Delhi) Bortomanshalii, Hosur Road, Bangalore - 560 068. Ph: 080-61754680 Fax: 080 - 61754693E-mall:deandirectortodcargmail.com Websits: www.theodord.edu

Faculty Feedback on Curriculum - 20 1-18

Enjos Lectures

SI.No.	Questions	2	3	4	5	6	7	8	9
1.	Does the institute encourage faculty participation in university academic and examination issues.						-		
2.	Whether topics in syllabus are relevant to the programme outcome.		ř			V			
3.	Extent of coverage of modern/advanced topics into t curriculum.	he					V		
4.	Does the program designed helps students to becomindustry ready	e						-	
5.	Whether the sequence of the course in the programm is effective.	ne						V	-
6.	Whether the sequence of the topics in the course is effective.			F			V		
7.	Size of syllabus in terms of the load on the students.							-	L
8.	Are the course designed in relation to real life application.							-	
9.	Does the institute provide enough online/offline facilities to access study materials for teaching and learning.								
10.	Is the curriculum implemented, career oriented and inclined towards employability and skill developmen	t.						1	

**Scale range (2-9): Poor:2,3; Good:4,5; Very Good:6,7; Excellent: 8,9;

Any Suggestion の心ಒ	ns:	Lemu	mon	disease	w	delal	cari	cs.	
The	ding	neitre	in	dertell	cerrin	shou	eld be	more l	alked

Chairperson

Grievance Redressal, Internal Complaint & Grievance Redissance To Minister Feedback Committee



Student Name

CHILDREN'S EDUCATION SOCIETY (Regd.)

THE OXFORD DENTAL COLLEGE

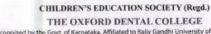
(Recognized by the Govt. of Karnataka, Affiliated to Rajiv Gandhi University of Health Sciences, Karnataka & Ecognised by Dental Council of India, New Delhi)

Bommanahalli, Hosur Road, Bangalore – 560 068.

Ph: 080-61754680 Fax : 080 – 61754693E-mail:deandirectortodc@gmail.com Website: www.theoxford.edu

USN

1304878



RAMKESHAVIK

Visit/Industry Visit.

17. Effective mentorship provided

attributes.

lecognized by the Govt, of Karnataka, Affiliaded to Rajiv Gandhi University of Health Sciences, Karnataka & Amp; Recognised by Dental Council of India, New Delhi) Bommanahali, Hosur Road, Bangalore - 560 068. Ph: 080-61754680 Fax: 080-617540805-emilstoardirectorbodc@gmail.com Website; www.theosford.edu FBC

Students Feedback on Curriculum - 20 12-18

SI.No.	Questions	2	3	4	5	6	7	8	9
1.	Whether Institute adheres to the university academic calendar.					_	-		
2.	Whether course learning outcomes are oriented.					tt	-		
3.	Whether Add-On/Certification courses are conducted every year.			-					
4.	Whether Enrichment/Value Added courses are conducted every year		2			-	-		
5.	Whether the institution is practicing latest Teaching and learning methodologies through interdepartmental training.							_	
6.	Whether the institution teaches subjects in sequence.							-	
7.	Whether the institution provide details of study materials before/after completion of course.						-		
8.	Whether field visit conducted are in relevance with program.		-						
9.	Does the institution organize enough Industry internship programs.							_	
10.	To what extent are industrial visits useful.							-	
11.	Practical Knowledge gained during Internship/Field						-		

**Scale range (2-9): Poor:2,3; Good:4,5; Very Good:6,7; Excellent:8,9.

Impact of Courses learnt into Real-life application.
 Orientation of learning outcomes and graduate

Midcourse improvement facilities provision.
 Remedial drill for slow learners initiated
 Student centric and experiential learning

Any Suggestions:

Farly childhood Carie & prevalent. So program of

management of early childhood Caries is frequent

Signature of the student

Grievance Redressal, Internal Complaint & Feedback Committee



THE OXFORD DENTAL COLLEGE

(Recognized by the Govt. of Karnataka, Affiliated to Rajiv Gandhi University of Health Sciences, Karnataka & Ecognised by Dental Council of India, New Delhi)

Bommanahalli, Hosur Road, Bangalore – 560 068.

Ph: 080-61754680 Fax : 080 – 61754693E-mail:deandirectortodc@gmail.com Website: www.theoxford.edu

CHILDREN'S EDUCATION SOCIETY (Regd.) THE OXFORD DENTAL COLLEGE



(Recognized by the Gord, of Karnataka, Affiliated to Raju, Gandhi University of Health Sciences, Karnataka Ramp; Recognised by Dental Council of India, New Dethi)

Bommanshall, Hosur Road, Bangalore - 560 008.

Ph: 080-61754680 Fax: 080 - 617546935-mislideandirectortodc@gmail.com
Website: www.theoxford.edu

FBC.

Alumni Feedback on Curriculum - 20 12

Name of Alumni	Standhu R	Program	BDS
Year of Passing	2010	Current Occupation	
Contact No.	87 92 564498	E-mail ID	Sindhurasundan Ogwail Co

SI.No.	Questions	2	3	4	5	6	7	8	q
1.	Does the Institute involve Alumni in academic council meeting of the institution	Ī		V			İ		-
2.	Whether the Curriculum offered is in relation to your current professional standards.								
3.	Whether the content of syllabus is sufficient to bridge the gap between academia and industry.								
4.	Whether the institute obtains alumni insights on syllabi content with global trends								
5.	Whether the institution is practicing latest Teaching and learning methodologies.			~					
6.	Whether the institute involves alumni in designing bridge courses								
7.	Whether the institute involves alumni in conducting program specific industrial visits						-		
8.	Whether the institute involves alumni in offering industrial internships								
9.	Whether the institute incorporates alumni inputs on latest industry requirements in designing add- on/certificate programs							1	4
10.	Does alumni mentor for Student projects					1			
11.						1	7	-	
12.	Whether the Institute supports and contributes for overall development of students.			-			1	1	

**Scale range (2-9): Poor:2,3; Good:4,5; Very Good:6,7; Excellent: 8,9;

Any Suggestions:

Mole Perfecte Should be given

in Nickel between files

Lin Nickel between files

Chairperson

Grievance Redressal, Internal Complaint & Feedback Committee



THE OXFORD DENTAL COLLEGE

(Recognized by the Govt. of Karnataka, Affiliated to Rajiv Gandhi University of Health Sciences, Karnataka & Affiliated by Dental Council of India, New Delhi)

Bommanahalli, Hosur Road, Bangalore – 560 068.

Ph: 080-61754680 Fax: 080 – 61754693E-mail:deandirectortodc@gmail.com

Website: www.theoxford.edu

2019-20

SL. No.	Name of the programs				
1.	CBCT Interpretation and Reporting - 14				
2.	3				
3. Basic Life Support - 40					
4.	Advances in oral implantology				
5.	New Advances in Anesthetic Techniques - 16				
6.	Recent Obturation Technique - 16				
7.	The Curve - Managing Curved Root Canals - 24				
8.	Basal Implant Course - 08				
9.	Basic Implantology Course - 08				
10.					
11.	. Dentium Advanced Implant Course -23				
12.	Digitalization In Prosthodontics - 08				
13.	Esthetics - Discovery Enroute to Newer Technology - 08				
14.	Lingual Appliance System (Lingual Matrix) - 17				
15.	Dental Photography - 18				
16.	Conscious Sedation - 19				
17.	Immunohistochemistry - Markers of Tumor Differentiation - 12				
18.	Cytopathology - An Insight into Noninvasive Diagnostic Techniques - 10				
19.	Research Methodology - 48				
20.	Tobacco Cessation Counselling - 05				
21.	Management of TMDS - 18				
22.	Basic Implant Training Course - 08				
23.	Hospital Dentistry - 20				
24.	Diagnostic Aids in Oral Precancer and Cancer - 30				

Dean and Director

The Oxford Dental College, Bommnahan

Hosur Road Bengaluru - 560 068

विद्या सर्वेत्र शोसते (Estd. 1974

CHILDREN'S EDUCATION SOCIETY (Regd.)

THE OXFORD DENTAL COLLEGE

(Recognized by the Govt. of Karnataka, Affiliated to Rajiv Gandhi University of Health Sciences, Karnataka & Mamp; Recognised by Dental Council of India, New Delhi) Bommanahalli, Hosur Road, Bangalore – 560 068. Ph: 080-61754680 Fax: 080 – 61754693E-mail:deandirectortodc@gmail.com

Website: www.theoxford.edu

New Advances in Anesthetic Techniques

Circular

Date: 01.09.2019

This is to inform that Department of conservative dentistry and endodontics will be conducting a add on course for post-graduate students of the Department of Conservative Dentistry and Endodontics by Dr. Srirekha A and Dr. Lekha S on "New Advances in Anesthetic Techniques". The program will be held from 03.09.2019 to 07.09.2019 consisting of lecture, demonstration, hands on.

Speaker: Dr. Srirekha and Dr. Lekha

Organizers: Department of Conservative dentistry and Endodontics

Beneficiaries: Post graduate students

Venue – Lecture: 7th floor, Department of Conservative Dentistry Seminar room

Hands on: Room no 3, Department of Conservative Dentistry and Endodontics

Program schedule:

Days	Time	Activity
1	09.00 am - 10.30 am	Registration, Inauguration, Welcome address
	10.30 am - 11.00 am	Tea break
	11.00 am - 12.30 pm	History of anesthesia, contents of anesthesia,
		indications and contraindications
	12.30 pm- 1.30 pm	Lunch
	1.30 pm - 03.00 pm	Discussion
2	09.00 am - 10.45 am	Traditional anesthetic techniques, anatomical
		landmarks of Maxilla and Mandible
	10.30 am – 11.00 am	Tea break
R	11.15 am – 12.30 pm	Recent advances in anesthetic techniques
	12.30 pm- 1.30 pm	Lunch
	1.30 pm - 03.00 pm	Discussion
3	09.00 am - 10.30 am	Demonstration and Explanation about
		traditional anesthetic techniques for mandible
	10.30 am – 11.00 am	Tea break
	11.00 am - 12.30 am	Demonstration and Explanation about
		traditional anesthetic techniques for maxilla
	12.30 pm- 1.30 pm	Lunch
	1.30 pm - 03.00 pm	Discussion



THE OXFORD DENTAL COLLEGE

(Recognized by the Govt. of Karnataka, Affiliated to Rajiv Gandhi University of Health Sciences, Karnataka & Recognised by Dental Council of India, New Delhi) Bommanahalli, Hosur Road, Bangalore – 560 068.

Ph: 080-61754680 Fax : 080 – 61754693E-mail:deandirectortodc@gmail.com Website: www.theoxford.edu

4	09.00 am - 10.30 am	Demonstration of latest anesthetic techniques.
	10.30 am - 11.00 am	Tea break
	11.00 am - 12.30 pm	Demonstration of latest anesthetic techniques.
	12.30 pm- 1.30 pm	Lunch
	1.30 am - 3.00 pm	Lecture on management of hot tooth
	09.00 am - 10.30 am	Hands on for traditional techniques guided
	10.30 am - 11.00 am	Tea break
	11.00 am - 12.30 pm	Hands on for latest anesthetic techniques
	12.30 pm- 1.30 pm	Lunch
	01.30 pm - 3.00 pm	Vote of thanks followed by distribution of
		certificates

Prof and HQDor & Head

Dept. of Conservative Dentistry & Endodontics
The Oxford Dental College, Bangalore

Copy to:

1. All Departments HODs

Dean and Director

Dean and Director

The Oxford Dental College, Bommnahaili
Hosur Road Bengaluru - 560 068



THE OXFORD DENTAL COLLEGE

(Recognized by the Govt. of Karnataka, Affiliated to Rajiv Gandhi University of Health Sciences,
Karnataka & Delhi)

Bommanahalli, Hosur Road, Bangalore – 560 068.

Ph: 080-61754680 Fax: 080 – 61754693E-mail:deandirectortodc@gmail.com
Website: www.theoxford.edu

Activity Report

Title: New Advances in Anesthetic Techniques

Objective: To train post graduate students in using the latest anesthetic techniques

Date: 03-09-2019 to 07-09-2019

Time: 9.00 am-3.00 pm

Location: The Oxford Dental College, Bangalore

Organized by: Department of Conservative Dentistry & Endodontics

Audience: Post graduate students

Speaker: Dr. Srirekha and Dr. Lekha

Method adopted: Lecture, hands on experience and live demonstration

Materials used: Power point presentation, flyers, banner, back drop and videos

Description:

The Department conducted an add on course for post-graduate students of Department of Conservative dentistry and Endodontics. The lecture, demonstration and hands were given by Dr. Srirekha. A and Dr. Lekha S on the topic: -

"New Advances in Anesthetic Techniques".

Total 16 post graduates from Department of Conservative Dentistry and Endodontics, assembled at 8:45 am to The Department of Conservative Dentistry and Endodontics for Registration. The program started at 9:00 AM in the Conservative seminar room 7th floor with Dr. Champa giving a brief introduction about the programs in the following days followed by tea break at11-30. A lecture on "History of anesthesia, contents of anesthesia, indications and contraindications" by Dr Srirekha. Post lunch there was a discussion. Day 2 started with a lecture on "Traditional anesthetic techniques, anatomical landmarks of Maxilla and Mandible" and "Recent advances in anesthetic techniques" by Dr. Lekha with a tea break in between, followed by lunch. There was a discussion towards the end of the day. Day 3 included Demonstration and Explanation about traditional anesthetic techniques for mandible and maxilla by Dr. Lekha. Then following lunch there was discussion with the students. Day 4 consisted of Demonstration of latest anesthetic techniques. By Dr. Srirekha followed by a special talk on management of hot tooth. Day 5 consists of hands on of traditional techniques and also the latest advance techniques. The program and the day ended by vote of thanks and distribution of certificates to the attendees.





THE OXFORD DENTAL COLLEGE

(Recognized by the Govt. of Karnataka, Affiliated to Rajiv Gandhi University of Health Sciences, Karnataka & Precognised by Dental Council of India, New Delhi)

Bommanahalli, Hosur Road, Bangalore – 560 068.

Ph: 080-61754680 Fax: 080 – 61754693E-mail:deandirectortodc@gmail.com

Website: www.theoxford.edu



Dr. Srirekha giving a lecture to the post graduate students



Post graduate students who participated in the add on course



THE OXFORD DENTAL COLLEGE

(Recognized by the Govt. of Karnataka, Affiliated to Rajiv Gandhi University of Health Sciences, Karnataka & Dental Council of India, New Delhi)

Bommanahalli, Hosur Road, Bangalore – 560 068.

Ph: 080-61754680 Fax: 080 – 61754693E-mail:deandirectortodc@gmail.com Website: www.theoxford.edu



Explanation of techniques of administrating local anesthesia



Demonstration of technique of administrating local anesthesia on patients

Outcome Analysis -

Total of 16 post graduate students participates in the add on course hosted by Department of Conservative Dentistry and Endodontics. The students attended lecture and saw live demonstration of giving traditional and new techniques of anesthesia.

Course Co-ordinator

क्षिण सर्वत्र शोभते (

CHILDREN'S EDUCATION SOCIETY (Regd.)

THE OXFORD DENTAL COLLEGE

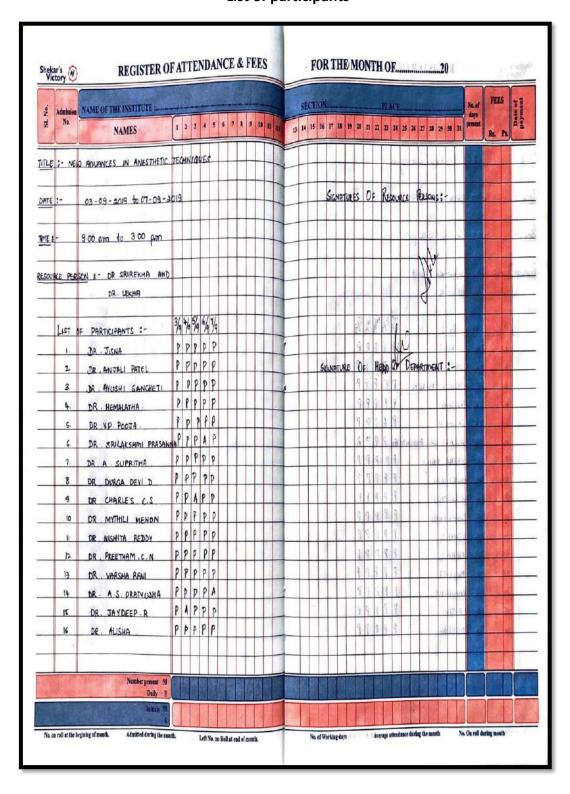
(Recognized by the Govt. of Karnataka, Affiliated to Rajiv Gandhi University of Health Sciences, Karnataka & Pecognised by Dental Council of India, New Delhi)

Bommanahalli, Hosur Road, Bangalore – 560 068.

Ph: 080-61754680 Fax: 080 – 61754693E-mail:deandirectortodc@gmail.com

Website: www.theoxford.edu

List of participants



विद्या सर्वत्र शोभते (

CHILDREN'S EDUCATION SOCIETY (Regd.)

THE OXFORD DENTAL COLLEGE

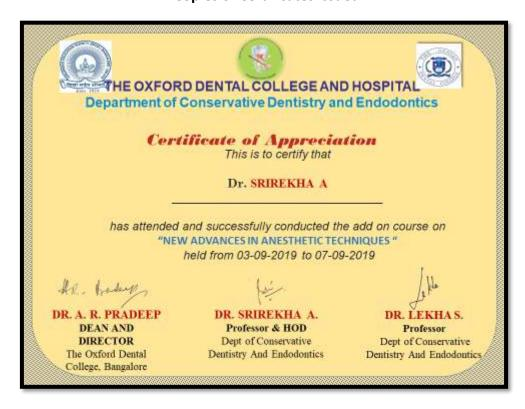
(Recognized by the Govt. of Karnataka, Affiliated to Rajiv Gandhi University of Health Sciences, Karnataka & Phi: Recognised by Dental Council of India, New Delhi)

Bommanahalli, Hosur Road, Bangalore – 560 068.

Ph: 080-61754680 Fax: 080 – 61754693E-mail:deandirectortodc@gmail.com

Website: www.theoxford.edu

Copies of Certificates issued



िवा मक् भाभते Estd. 1974

CHILDREN'S EDUCATION SOCIETY (Regd.)

THE OXFORD DENTAL COLLEGE

(Recognized by the Govt. of Karnataka, Affiliated to Rajiv Gandhi University of Health Sciences, Karnataka & Recognised by Dental Council of India, New Delhi) Bommanahalli, Hosur Road, Bangalore – 560 068. Ph: 080-61754680 Fax: 080 – 61754693E-mail:deandirectortodc@gmail.com Website: www.theoxford.edu

The Curve - Managing Curved Root Canals

Circular

Date: 2-12-2019

This is to inform that the Department of Conservative Dentistry and Endodontics will be conducting a Add on Course on "The Curve- Managing curved root canals" for post graduate students from 03.12.2019 to 07.12.2019.

Resource person: Dr. Jaydev & Dr. Archana S

Organizers: Department of Conservative Dentistry and Endodontics.

Beneficiaries: Post graduate students.

Venue: Lecture: 7th floor, Department Seminar room

Hands on: Preclinical Operative Dentistry laboratory

Time: 9.00 am -3.00 pm

Program schedule:

Days	Time	Activity
1	09.00 am - 10.30 am	Registration, Inauguration, Welcome address
	10.30 am - 11.00 am	Tea break
	11.00 am - 12.30 pm	Lecture by Dr. Jaydev
	12.30 pm- 1.30 pm	Lunch
	1.30 pm - 03.00 pm	Discussion
2	09.00 am - 10.45 am	Lecture by Dr. Jaydev
	10.30 am - 11.00 am	Tea break
	11.15 am – 12.30 pm	Lecture by Dr. Archana
	12.30 pm- 1.30 pm	Lunch
	1.30 pm - 03.00 pm	Discussion
3	09.00 am - 10.30 am	Techniques for managing curved canals by Dr.
		Jaydev
	10.30 am - 11.00 am	Tea break
10	11.00 am - 12.30 am	Curved canal Case presentations by Dr. Jaydev
	12.30 pm- 1.30 pm	Lunch
	1.30 pm - 03.00 pm	Demonstration and Explanation Dr. Jaydev



THE OXFORD DENTAL COLLEGE

(Recognized by the Govt. of Karnataka, Affiliated to Rajiv Gandhi University of Health Sciences, Karnataka & Dental Council of India, New Delhi) Bommanahalli, Hosur Road, Bangalore – 560 068.

Ph: 080-61754680 Fax : 080 – 61754693E-mail:deandirectortodc@gmail.com Website: www.theoxford.edu

4	09.00 am - 10.30 am	Demonstration for post graduate students on extracted teeth
	10.30 am - 11.00 am	Tea break
	11.00 am - 12.30 pm	Hands on for post graduate students on extracted teeth
	12.30 pm- 1.30 pm	Lunch
	1.30 am - 3.00 pm	Discussion
5	09.00 am - 10.30 am	Hands on for post graduate students on patients
	10.30 am - 11.00 am	Tea break
×	11.00 am - 12.30 pm	Hands on for post graduate students on patients
	12.30 pm- 1.30 pm	Lunch
	01.30 pm - 3.00 pm	Vote of thanks followed by distribution of
		certificates

CDE HOD

Dept. of Conservative Dentistry & Endodontics
The Oxford Dental College, Bangalore

Copy to:

1. All departments HODs

Dean & Director

Dean and Director
The Oxford Dental College, Bommnahalli
Hosur Road Bengaluru - 560-968

CHILDREN'S EDUCATION SOCIETY (Regd.) THE OXFORD DENTAL COLLEGE



(Recognized by the Govt. of Karnataka, Affiliated to Rajiv Gandhi University of Health Sciences, Karnataka & Dental Council of India, New Delhi) Bommanahalli, Hosur Road, Bangalore – 560 068.

Ph: 080-61754680 Fax : 080 – 61754693E-mail:deandirectortodc@gmail.com Website: www.theoxford.edu

Activity Report

Title: "The Curve" Managing curved root canals

Objective: To train the post graduates about managing and treating curved canals

under magnification.

Date: 03-12-2019 to 07-12-2019

Time: 9.00-3.00 pm

Location: The Oxford Dental College, Bangalore

Organized by: Department of Conservative Dentistry

Audience: Post graduate students

Speaker: Dr. Jaydev and Dr Archana S

Method adopted: Lecture, hands on experience and live demonstration

Materials used: Power point presentation, pamphlets, flyers, banner, back drop and

videos

Description:

The Department conducted an add on Certificate programme for post-graduate students by Dr. Jaydev & Dr. Archana S, on "The CURVE"- management of severely curved canals from 03/12/2019 to 07/12/2019.

Total of 24 post graduate students gathered in the Department of Conservative Dentistry at 8.45 for registration. The Program started at 9.00 in the Department seminar room, 7th floor, Oxford Dental college. The welcome talk was given by Dr. Champa, who gave a brief insight about the course.

The add on course on Management of Extremely curved canals was aimed at making the attendees to understand the scientific concepts of curved canal management. It functioned with the Main theme i.e instrumentation of severely curved canals was more of Technique of science and less of Instrument specific All the scientific concepts were discussed in detail. Dr Jaydev gave an Introduction to anatomy of curved canals and its importance. HE explained about the radius of curvature and angle of curvature and method of its calculation.

ON Day 2, Dr. Jaydev explained about the methods of negotiating curved canals and about the various rotary systems which can be used for treating curved canals. This was followed by a talk on Clinical complications in curved canals.



THE OXFORD DENTAL COLLEGE

(Recognized by the Govt. of Karnataka, Affiliated to Rajiv Gandhi University of Health Sciences, Karnataka & Dental Council of India, New Delhi) Bommanahalli, Hosur Road, Bangalore – 560 068.

Ph: 080-61754680 Fax: 080 – 61754693E-mail:deandirectortodc@gmail.com Website: www.theoxford.edu

On Day 3, Dr. Jaydev gave a lecture on techniques for managing curved canals followed by Case presentations and discussion by Dr. JAydev and Dr. Archana. On Day 4, a demonstration was given which helped the post graduate students to estimate the angle and radius of curvature, negotiate apical third curves by hand files, Instrument the curved tooth using rotary files. On Day 5, Hands on Participants were provided Files, Endo motors and Loupes during the course, for better understanding and management of curved canals.





THE OXFORD DENTAL COLLEGE

(Recognized by the Govt. of Karnataka, Affiliated to Rajiv Gandhi University of Health Sciences, Karnataka & Ecognised by Dental Council of India, New Delhi) Bommanahalli, Hosur Road, Bangalore – 560 068.

Ph: 080-61754680 Fax : 080 – 61754693E-mail:deandirectortodc@gmail.com Website: www.theoxford.edu



Dr. Srirekha welcoming Dr. Jaydev



Dr. Archana Giving a lecture to the post graduates



THE OXFORD DENTAL COLLEGE

(Recognized by the Govt. of Karnataka, Affiliated to Rajiv Gandhi University of Health Sciences, Karnataka & Ecognised by Dental Council of India, New Delhi) Bommanahalli, Hosur Road, Bangalore – 560 068.

Ph: 080-61754680 Fax : 080 – 61754693E-mail:deandirectortodc@gmail.com Website: www.theoxford.edu



Dr. Jaydev giving a demonstration to the post graduates in the laboratory



Dr. Jaydev guiding the post graduates during the hands course



THE OXFORD DENTAL COLLEGE

(Recognized by the Govt. of Karnataka, Affiliated to Rajiv Gandhi University of Health Sciences, Karnataka & Dental Council of India, New Delhi)

Bommanahalli, Hosur Road, Bangalore – 560 068.

Ph: 080-61754680 Fax: 080 – 61754693E-mail:deandirectortodc@gmail.com

Website: www.theoxford.edu

Outcome Analysis -

Total of 24 post graduates participated in the add on course conducted by the Department of Conservative Dentistry and Endodontics. The lectures, demonstrations and the hands on helped to better understand the managing of curved canals during the den.

Course Co-ordinator

प्रविधा सर्वत शोभते

CHILDREN'S EDUCATION SOCIETY (Regd.)

THE OXFORD DENTAL COLLEGE

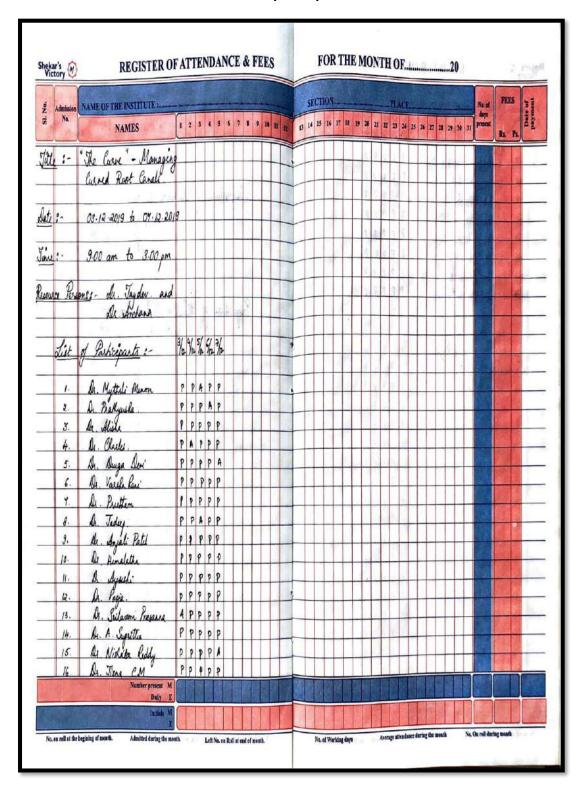
(Recognized by the Govt. of Karnataka, Affiliated to Rajiv Gandhi University of Health Sciences, Karnataka & Dental Council of India, New Delhi)

Bommanahalli, Hosur Road, Bangalore – 560 068.

Ph: 080-61754680 Fax: 080 – 61754693E-mail:deandirectortodc@gmail.com

Website: www.theoxford.edu

List of participants



COUETY MELOS AND COME OF STREET

CHILDREN'S EDUCATION SOCIETY (Regd.)

THE OXFORD DENTAL COLLEGE

(Recognized by the Govt. of Karnataka, Affiliated to Rajiv Gandhi University of Health Sciences, Karnataka & Phi: Recognised by Dental Council of India, New Delhi)

Bommanahalli, Hosur Road, Bangalore – 560 068.

Ph: 080-61754680 Fax: 080 – 61754693E-mail:deandirectortodc@gmail.com

Website: www.theoxford.edu

Copies of Certificates issued



This is to certify that **Dr.** Durga Devi

has attended and successfully completed the add on course on "THE CURVE- MANAGING CURVED ROOT CANALS." held from 03.12.2019 To 7-12-2019

DR. A. R. PRADEEP
DEAN AND DIRECTOR
The Oxford Dental

College, Bangalore

DR.SRIREKHA . A
Professor & HOD
Dept of Conservative
Dentistry And Endodontics

DR. LEKHA S
Professor
Dept of Conservative
Dentistry And Endodontics

विद्या सर्वत्र शासत

CHILDREN'S EDUCATION SOCIETY (Regd.)

THE OXFORD DENTAL COLLEGE

(Recognized by the Govt. of Karnataka, Affiliated to Rajiv Gandhi University of Health Sciences, Karnataka & Recognised by Dental Council of India, New Delhi)

Bommanahalli, Hosur Road, Bangalore – 560 068.

Ph: 080-61754680 Fax: 080 – 61754693E-mail:deandirectortodc@gmail.com

Website: www.theoxford.edu

Lingual Appliance System (Lingual Matrix)

Circular

Date: 29/10/2019

This is to inform that the Department of Orthodontics and Dentofacial Orthopaedics is conducting a programme on "Lingual Matrix" at 9.00 am on 4th to 8th November 2019

Resource Person: Dr. Sameena Begum

Organisers: Department of Orthodontics and Dentofacial Orthopaedics

Beneficiaries: Postgraduate students of students

Registration: on/before 4-11-2019

Venue: The Oxford Dental College.

Dean and Director

Dean and Director
The Oxford Dental College, Bommnahaft
Hosur Road, Bengaluru - 560 06

Copy to:

1. All Departments HODs

CHILDREN'S EDUCATION SOCIETY (Regd.) THE OXFORD DENTAL COLLEGE



(Recognized by the Govt. of Karnataka, Affiliated to Rajiv Gandhi University of Health Sciences,
Karnataka & Dental Council of India, New Delhi)
Bommanahalli, Hosur Road, Bangalore – 560 068.
Ph: 080-61754680 Fax: 080 – 61754693E-mail:deandirectortodc@gmail.com
Website: www.theoxford.edu

Activity Report

Title: Lingual matrix

Objective: To upgrade knowledge about Lingual orthodontics (Lingual matrix).

Date: 4/11/2019-8/11/2019

Time: 9.00 am to 3.00 pm

Location: 4th floor seminar hall, Department of Orthodontics, The Oxford Dental

College

Organized by: Department of Orthodontics and Dentofacial Orthopaedics

Audience: PG students of Orthodontics

Speaker: Dr. Sameena Begum

Method Adopted: Lecture with Audio visual aids

Materials used: Power point presentation

Description: Department of Orthodontics and Dentofacial Orthopaedics of The Oxford Dental College had conducted an Add on course on "**Lingual Matrix**" for Post graduate students of Orthodontics. The proceedings of the session started off with a lecture by Dr Vani J, Department of Orthodontics and Dentofacial Orthopaedics. The lecture varied on a variety of topics including, historical aspect, patient selection, lingual bracket positioning, and biomechanics. Feedback forms were given to participants, to evaluate the success of the program as well as grading the participants.





THE OXFORD DENTAL COLLEGE

(Recognized by the Govt. of Karnataka, Affiliated to Rajiv Gandhi University of Health Sciences, Karnataka & Dehtal Council of India, New Delhi) Bommanahalli, Hosur Road, Bangalore – 560 068.

Ph: 080-61754680 Fax : 080 – 61754693E-mail:deandirectortodc@gmail.com Website: www.theoxford.edu





Lecture given by Dr. Sammena Begum on Lingual Matrix

विद्या मर्कन आमते.

CHILDREN'S EDUCATION SOCIETY (Regd.)

THE OXFORD DENTAL COLLEGE

(Recognized by the Govt. of Karnataka, Affiliated to Rajiv Gandhi University of Health Sciences, Karnataka & Mamp; Recognised by Dental Council of India, New Delhi)

Bommanahalli, Hosur Road, Bangalore – 560 068.

Ph: 080-61754680 Fax: 080 – 61754693E-mail:deandirectortodc@gmail.com

Website: www.theoxford.edu

Outcome Analysis:

The Add on course conducted for PG students was a great success, and students were able to learn about lingual matrix which will help in their clinical practice.

Leaveer Regner II, Co-ordinator (Department of Orthodontics)

Dean & Director

Dean and Director

The Oxford Dental College, Bommnahalli
Hosur Road Bengaluru - 560 00




THE OXFORD DENTAL COLLEGE

(Recognized by the Govt. of Karnataka, Affiliated to Rajiv Gandhi University of Health Sciences, Karnataka & Dental Council of India, New Delhi) Bommanahalli, Hosur Road, Bangalore – 560 068.

Ph: 080-61754680 Fax: 080 – 61754693E-mail:deandirectortodc@gmail.com Website: www.theoxford.edu

List of participants



क्षा सर्वत्र शोभते (

CHILDREN'S EDUCATION SOCIETY (Regd.)

THE OXFORD DENTAL COLLEGE

(Recognized by the Govt. of Karnataka, Affiliated to Rajiv Gandhi University of Health Sciences, Karnataka & Phi: Recognised by Dental Council of India, New Delhi)

Bommanahalli, Hosur Road, Bangalore – 560 068.

Ph: 080-61754680 Fax: 080 – 61754693E-mail:deandirectortodc@gmail.com

Website: www.theoxford.edu

Copies of Certificates issued





THE OXFORD DENTAL COLLEGE

(Recognized by the Govt. of Karnataka, Affiliated to Rajiv Gandhi University of Health Sciences, Karnataka & Precognised by Dental Council of India, New Delhi)

Bommanahalli, Hosur Road, Bangalore – 560 068.

Ph: 080-61754680 Fax: 080 – 61754693E-mail:deandirectortodc@gmail.com

Website: www.theoxford.edu

Feedback forms



CHILDREN'S EDUCATION SOCIETY (Regd.) THE OXFORD DENTAL COLLEGE

[Recognized by the Govt. of Kamataka, Affiliated to Rajiv Gandhi University of Health Sciences, Kamataka &: Recognised by Dental Council of India, New Delhi) Bommanahalli, Hosur Road, Bangalore – 560 068. Ph: 080-61754680 Fax: 080 – 61754693-mail/deand/incotrotod/silgmail.com Website: www.theodord.edu

Faculty Feedback on Curriculum - 20 18-19

Faculty Name	Dr. Arehan	a.	
Department	PHD	Designation	Pref + HED

Sl.No.	Questions	2	3	4	5	6	7	8	9
1.	Does the institute encourage faculty participation in university academic and examination issues.								
2.	Whether topics in syllabus are relevant to the programme outcome.					-			
3.	Extent of coverage of modern/advanced topics into the curriculum.						-		
4.	Does the program designed helps students to become industry ready							-	
5.	Whether the sequence of the course in the programme is effective.		¥°						
6.	Whether the sequence of the topics in the course is effective.							0	-
7.	Size of syllabus in terms of the load on the students.						~		
8.	Are the course designed in relation to real life application.								
9.	Does the institute provide enough online/offline facilities to access study materials for teaching and learning.						V	,	
10.	Is the curriculum implemented, career oriented and inclined towards employability and skill development.							0	

**Scale range (2-9): Poor:2,3; Good:4,5; Very Good:6,7; Excellent: 8,9;

Any Suggestions:
Management of difficult cool canals like amount
wood canals is putitient

Chairperson
Chairperson
Grievance Redressal, Internal Compilation &
Feedback Committee



THE OXFORD DENTAL COLLEGE

(Recognized by the Govt. of Karnataka, Affiliated to Rajiv Gandhi University of Health Sciences, Karnataka & Ecognised by Dental Council of India, New Delhi)

Bommanahalli, Hosur Road, Bangalore – 560 068.

Ph: 080-61754680 Fax : 080 – 61754693E-mail:deandirectortodc@gmail.com Website: www.theoxford.edu

ALLMANA

(Rec

CHILDREN'S EDUCATION SOCIETY (Regd.)

THE OXFORD DENTAL COLLEGE

ecognized by the Govt. of Kamataka, Affiliated to Rajiv Gondhi University of Health Sciences, Kamataka & Recognised by Dental Council of India, New Delhi) Bommanahalli, Hosur Road, Bangalore – 560 068. Ph. USO-61754680 Fax: 080 – 617546934—malidanadirectortodoggmali.com Website: www.theoxford.edu

Students Feedback on Curriculum - 20 19 - 20 19 -

Student Name	AMRUTHA K.K.	USN	1704837.
Program	BDS.	Year	2018 - 2019.

SI.No.	Questions	2	3	4	5	6	7	8	9
1.	Whether Institute adheres to the university academic calendar.						1		
2.	Whether course learning outcomes are oriented.							1	
3.	Whether Add-On/Certification courses are conducted every year.						1		
4.	Whether Enrichment/Value Added courses are conducted every year	3					1		
5.	Whether the institution is practicing latest Teaching and learning methodologies through interdepartmental training.							1	
6.	Whether the institution teaches subjects in sequence.							1	-
7.	Whether the institution provide details of study materials before/after completion of course.		3						1
8.	Whether field visit conducted are in relevance with program.							1	
9.	Does the institution organize enough Industry internship programs.						100	1	
10.	To what extent are industrial visits useful.							1	
11.	Practical Knowledge gained during Internship/Field Visit/Industry Visit								1
12.	Impact of Courses learnt into Real- life application.								V
13.	Orientation of learning outcomes and graduate attributes.								V
14.	Midcourse improvement facilities provision.							/	
15.	Remedial drill for slow learners initiated								1
16.	Student centric and experiential learning								V
17.	Effective mentorship provided		-					1	

**Scale range (2-9): Poor:2,3; Good:4,5; Very Good:6,7; Excellent:8,9.

lingual malma is suggested to the student signature of the student Grievance Redressal, Internal Complaint & Feedback Committee



THE OXFORD DENTAL COLLEGE

(Recognized by the Govt. of Karnataka, Affiliated to Rajiv Gandhi University of Health Sciences, Karnataka & Dental Council of India, New Delhi) Bommanahalli, Hosur Road, Bangalore - 560 068.

Ph: 080-61754680 Fax: 080 – 61754693E-mail:deandirectortodc@gmail.com Website: www.theoxford.edu



_CHILDREN'S EDUCATION SOCIETY (Regd.) THE OXFORD DENTAL COLLEGE

THE OAPOIGN DENTAL CULLECTE

and by the Gurt of Karnatiak, Affiliated to Rajiv Gandhi University of Health Sciences,
Karnataka & Amp; Recognised by Dental Council of India, New Delhi)

Bornmanahali, Hosur Road, Bengalore - 560 068;

Ph: 980-61754680 Fax: 980 - 61754693E-mail.deandfrectortodc@gmail.com

Website: www.theoxford.edu

Parents Feedback on Curriculum - 2018 - 2019

Parent Name	UPENDEAN P.	Student Name	AMRUTHA . K.L
Program	BDS	Year	2018 - 2019

SI.No.	Questions	2	3	4	5	6	7	8	9
1.	Size of syllabus in terms of the load on the students.	1	-	-	-			-	5
2.	Whether the syllabus covers modern/advanced topics.		1			7			-
3.	Does the institution adhere to the university academic calendar.							/	
4.	Whether the program is designed to help students become industry ready						/		
5.	Does the institution conduct other useful courses.						1		
6.	Does the institution adopt different teaching methodologies.				1				
7.	Does the Institution provide opportunity of industry internships.			1		1		7	
8.	How much practical knowledge is gained during internship/field visit/industry visit.								/
9.	How Impactful are the courses learnt to real-life application.							7	
10.	Does the curriculum implemented career oriented and inclined towards employability and skill development.		-		1				

**Scale range (2-9): Poor:2,3; Good:4,5; Very Good:6,7; Excellent: 8,9;

Any Suggestions:

Anoshesia advances are the courses on the

Grievance Redressal, Internal Complaint & Feedback Committee Chairperson



THE OXFORD DENTAL COLLEGE

(Recognized by the Govt. of Karnataka, Affiliated to Rajiv Gandhi University of Health Sciences, Karnataka & Affiliated by Dental Council of India, New Delhi)

Bommanahalli, Hosur Road, Bangalore – 560 068.

Ph: 080-61754680 Fax: 080 – 61754693E-mail:deandirectortodc@gmail.com

Website: www.theoxford.edu

2020-21

SL. No.	Name of the programs
1.	CBCT and Its Application in Dentistry - 30
2.	Management of TMD's - 20
3.	Orthognathic Surgery
4.	Basic Life Support - 44
5.	Implantology - 22
6.	Advances in Oral Implantology
7.	Esthetic Restorations - 16
8.	Loupes in Dentistry - 25
9.	New Advances in Anesthetic Techniques - 16
10.	Dive into the World of Magnification - 16
11.	Laser Training Course - 16
12.	Basic Implantology Course - 24
13.	Recent Trends Using Additive Manufacturing for Dental and Medical Industry - 24
14.	Digitization in Prosthodontics - 08
15.	Self-Ligating System Damon - 23
16.	Aligners (Invisalign) - 21
17.	Blinding Barricades - 23
18.	An Overview of Dental Management of Children with Autism - 51
19.	Child Abuse and Neglect - 50
20.	Immunohistochemistry - Markers of Tumor Differentiation - 26
21.	Cytopathology - An Insight into Non-invasive Diagnostic Techniques - 23
22.	Diagnostic Aids in Oral Precancer and Cancer - 30
23.	Health Economics - 40
24.	Tobacco Cessation Counselling - 14

W.

Dean and Director

The Oxford Dental College, Bommnahalli
Hosur Road Bengaluru - 560 068

82

Caut Han share C

CHILDREN'S EDUCATION SOCIETY (Regd.)

THE OXFORD DENTAL COLLEGE

(Recognized by the Govt. of Karnataka, Affiliated to Rajiv Gandhi University of Health Sciences, Karnataka & Recognised by Dental Council of India, New Delhi) Bommanahalli, Hosur Road, Bangalore – 560 068. Ph: 080-61754680 Fax: 080 – 61754693E-mail:deandirectortodc@gmail.com Website: www.theoxford.edu

Management of TMD's

Department of Oral Medicine and Radiology

Dated: 18.1.2020

Circular

This is to inform that the Department of Oral Medicine and Radiology is conducting a program on "CBCT and its application in Dentistry" on 14th -19th of December 2020.

Resource Person: Dr. Sushmini Hegde

Organizers: Department of Oral Medicine and Radiology.

Beneficiaries: PG Students of Department of Oral Medicine and Radiology,

Periodontics and Conservative Dentistry

Venue: The Oxford Dental College

Dean and Director

Dean and Director
The Oxford Dental College, Bommnahair
Hosur Road Bengaluru - 560 069

Copy to

1. Notice Board



THE OXFORD DENTAL COLLEGE

(Recognized by the Govt. of Karnataka, Affiliated to Rajiv Gandhi University of Health Sciences, Karnataka & Dental Council of India, New Delhi)

Bommanahalli, Hosur Road, Bangalore – 560 068.

Ph: 080-61754680 Fax: 080 – 61754693E-mail:deandirectortodc@gmail.com

Website: www.theoxford.edu

Activity report

Title: CBCT Interpretation and reporting

Objective: To orient the dental students and staff about CBCT and its application,

interpretation and reporting.

Date: 14/12/2020 -219/012/2020

Time: 9.00 am to 3.00 pm

Location: Seminar Hall, Ground Floor, Department of Oral Medicine and Radiology.

Organized by: Department of Oral Medicine and Radiology.

Audience: Postgraduate students and staff of Department of Oral Medicine and

Radiology, The Oxford Dental College

Speaker: Dr Sushmini Hegde, Reader, Dept of Oral Medicine and Radiologyy, The

Oxford Dental College

Method adopted: Lecture with audio visual aids

Materials used: Power point presentation

Description: Dr Sushmini Hegde, Reader, Dept of Oral Medicine and Radiology gave lecture on the topic, CBCT interpretation and reporting for the Certificate Course from 14/12/2020 to 19/12/2020. Around 30 PG students attended the programme. She enlightened the participants on the Application as well as limitations of CBCT in Dentistry, Advantages of CBCT over other imaging modalities and Interpretation and reporting of CBCT Images. Questions and answers sessions were held after each lecture. Some of the questions raised were: How much cost effective is the CBCT imaging, advantages compared to other imaging modalities and also the scope of CBCT in the field of Dentistry.



THE OXFORD DENTAL COLLEGE

(Recognized by the Govt. of Karnataka, Affiliated to Rajiv Gandhi University of Health Sciences, Karnataka & Pecognised by Dental Council of India, New Delhi) Bommanahalli, Hosur Road, Bangalore – 560 068.

Ph: 080-61754680 Fax : 080 – 61754693E-mail:deandirectortodc@gmail.com Website: www.theoxford.edu



Speaker taking lecture on CBCT and its application In Dentistry



Speaker taking lecture on CBCT image Interpretation and Reporting



THE OXFORD DENTAL COLLEGE

(Recognized by the Govt. of Karnataka, Affiliated to Rajiv Gandhi University of Health Sciences, Karnataka & Mamp; Recognised by Dental Council of India, New Delhi)

Bommanahalli, Hosur Road, Bangalore – 560 068.

Ph: 080-61754680 Fax: 080 – 61754693E-mail:deandirectortodc@gmail.com

Website: www.theoxford.edu

Outcome Analysis:

About 30 postgraduate students of Department of Oral Medicine and Radiology, Periodontology and Conservative dentistry enrolled for the certificate course on "CBCT and its application in Dentistry" by Dr Sushmini Hegde. They learnt about the application of CBCT in the field of Dentistry, its advantages and disadvantages along with the Advantages of CBCT over other imaging modalities and Interpretation and reporting of the CBCT images.

Annexures:

- 1. Committee Meeting Minutes copy extract
- 2. Circular copy
- 3. Program details copy
- 4. Certificate copy
- 5. Attendance register extract
- 6. Study Material copy (Soft & Hard)

Course Co-ordinator

Professor & Head

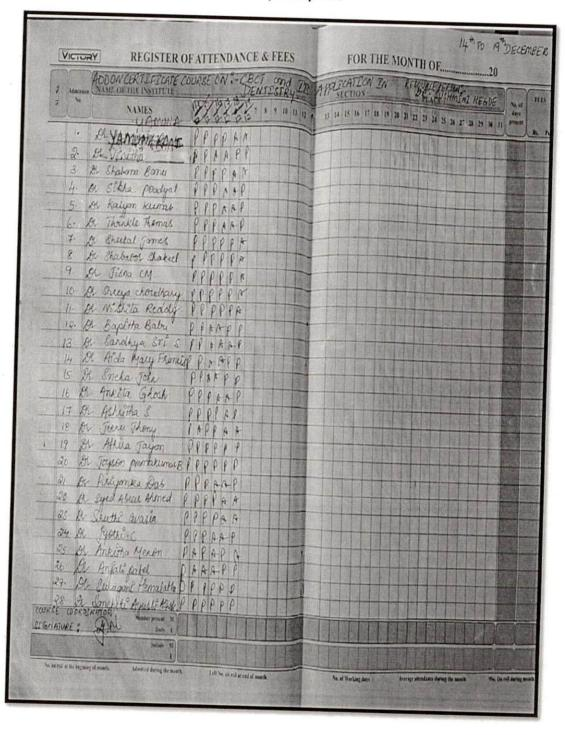
Dept. of Oral Medicine & Radiology
The Oxford Dental College, Bangalore

THE OXFORD DENTAL COLLEGE

(Recognized by the Govt. of Karnataka, Affiliated to Rajiv Gandhi University of Health Sciences, Karnataka & Dental Council of India, New Delhi) Bommanahalli, Hosur Road, Bangalore - 560 068.

Ph: 080-61754680 Fax : 080 – 61754693E-mail:deandirectortodc@gmail.com Website: www.theoxford.edu

List of participants



क्षा सर्वत्र शोभते मि

CHILDREN'S EDUCATION SOCIETY (Regd.)

THE OXFORD DENTAL COLLEGE


(Recognized by the Govt. of Karnataka, Affiliated to Rajiv Gandhi University of Health Sciences, Karnataka & Dental Council of India, New Delhi)

Bommanahalli, Hosur Road, Bangalore – 560 068.

Ph: 080-61754680 Fax: 080 – 61754693E-mail:deandirectortodc@gmail.com

Website: www.theoxford.edu

Copies of Certificates issued



क्रिया सर्वेत्र शोभते (Estd. 1974

CHILDREN'S EDUCATION SOCIETY (Regd.)

THE OXFORD DENTAL COLLEGE

(Recognized by the Govt. of Karnataka, Affiliated to Rajiv Gandhi University of Health Sciences, Karnataka & Delhi)

Bommanahalli, Hosur Road, Bangalore – 560 068.

Ph: 080-61754680 Fax: 080 – 61754693E-mail:deandirectortodc@gmail.com

Website: www.theoxford.edu

Esthetic Restorations

Department of Conservative Dentistry and Endodontics

Circular

Date: 12-11-2020

This is to inform that Department of Conservative Dentistry and Endodontics will be conducting an add on course for post-graduate students of the Department of Conservative Dentistry and Endodontics, by Dr. Champa and Dr. Ashwija on "Esthetic Restorations". The program will be held from 16.11.2020 TO 20.11.2020 consisting of lecture, demonstration, hands on.

Speaker: Dr. Champa and Dr. Ashwija

Organizers: Department of Conservative Dentistry and Endodontics

Beneficiaries: Post graduate students

Venue – Lecture: 7th floor, Department of Conservative Dentistry Seminar room

Hands on: Room no 3, Department of Conservative Dentistry and

Endodontics

Time: 9.00 am to 3.00 pm

Program schedule:

Days	Time	Activity
1	09.00 am - 10.30 am	Registration, Inauguration, Welcome address
	10.30 am - 11.00 am	Tea break
	11.00 am - 12.30 pm	Lecture by Dr. Champa
	12.30 pm- 1.30 pm	Lunch
	1.30 pm - 03.00 pm	Discussion
2	09.00 am - 10.45 am	Lecture by Dr. Ashwija
	10.30 am - 11.00 am	Tea break
	11.15 am - 12.30 pm	Recent advances by Dr. Champa
	12.30 pm- 1.30 pm	Lunch
	1.30 pm - 03.00 pm	Discussion
3	09.00 am - 10.30 am	Demonstration and Explanation on extracted
		teeth by Dr. Champa
	10.30 am - 11.00 am	Tea break
	11.00 am - 12.30 am	Demonstration and Explanation Dr. Ashwija
	12.30 pm- 1.30 pm	Lunch
	1.30 pm - 03.00 pm	Discussion



THE OXFORD DENTAL COLLEGE

(Recognized by the Govt. of Karnataka, Affiliated to Rajiv Gandhi University of Health Sciences, Karnataka & Dental Council of India, New Delhi) Bommanahalli, Hosur Road, Bangalore - 560 068.

Ph: 080-61754680 Fax: 080 – 61754693E-mail:deandirectortodc@gmail.com Website: www.theoxford.edu

4	09.00 am - 10.30 am	Hands on for post graduate students on extracted teeth
	10.30 am - 11.00 am	Tea break
	11.00 am - 12.30 pm	Hands on for post graduate students on extracted teeth
	12.30 pm- 1.30 pm	Lunch
	1.30 am - 3.00 pm	Discussion
5	09.00 am - 10.30 am	Hands on for post graduate students on patients
	10.30 am - 11.00 am	Tea break
	11.00 am - 12.30 pm	Hands on for post graduate students on patients
	12.30 pm- 1.30 pm	Lunch
	01.30 pm - 3.00 pm	Vote of thanks followed by distribution of certificates

Profrand HOB Head

Dept. of Conservative Dentistry & Endodontics The Oxford Dental College, Bangalore

Copy to:

1. All departments HODs

Dean and Director The Oxford Dental College, Bommnahaili Hosur Road Bengaluru - 560 068



THE OXFORD DENTAL COLLEGE

(Recognized by the Govt. of Karnataka, Affiliated to Rajiv Gandhi University of Health Sciences, Karnataka & Recognised by Dental Council of India, New Delhi) Bommanahalli, Hosur Road, Bangalore – 560 068. Ph: 080-61754680 Fax: 080 – 61754693E-mail:deandirectortodc@gmail.com

Website: www.theoxford.edu

Activity Report

Title: Esthetic Restorations

Objective: Training post graduate students in esthetic restorations

Date: 16-11-2020 to 20-11-2020

Time: 9.00 am to 3.00 pm

Location: The Oxford Dental College, Bangalore

Organized by: Department of Conservative Dentistry & Endodontics

Audience: Post graduate students

Speaker: Dr. Champa & Dr. Ashwija

Method adopted: Lecture, hands on experience and live demonstration

Materials used: Power point presentation, banner, back drop and videos

Description:

The Department conducted a add on course for post-graduate students of Department of Conservative dentistry and Endodontics. The lecture, demonstration and hands were given by Dr. Champa & Dr. Ashwija, on "Esthetic Restorations". The program was held from 16/11/2020 to 20/11/2020.

Total 16 post graduates from Department of Conservative Dentistry and Endodontics, assembled at 8:45 am at The Department of Conservative Dentistry and Endodontics for Registration. The program started at 9:00 AM in the Seminar room, with Dr. Archana giving a brief introduction about the programs in the following days followed by tea break at 11:30. A lecture on "Introduction to Esthetic restorations" by Dr Champa was given followed by lunch. On Day-2 Dr. Ashwija on "Illusion". This talk covered the Principles, Colour & nature of colours, Tints, Shades, Staining & its procedure Tooth preparation, cleaning, etching, applying opaquer, cervical layer, body layer, applying tints, incisal enamel, placement of proximal enamel. Post lunch Dr. Ashwija spoke on and finishing and polishing and shaping & contouring the restorations. On Day 3, there was a demonstration of Composite build up on extracted teeth, followed by discussion on conservative esthetic procedures. On Day-4- a Hands on for post graduate students on extracted teeth for better understanding of restorative technique. On Day-5- Hands on "Fracture build up "on patients. This was followed by Distribution of certificates and vote of thanks.



THE OXFORD DENTAL COLLEGE

(Recognized by the Govt. of Karnataka, Affiliated to Rajiv Gandhi University of Health Sciences, Karnataka & Ecognised by Dental Council of India, New Delhi)

Bommanahalli, Hosur Road, Bangalore – 560 068.

Ph: 080-61754680 Fax: 080 – 61754693E-mail:deandirectortodc@gmail.com Website: www.theoxford.edu



Dr. Champa giving a lecture to the post graduate students



Dr. Ashwija giving a lecture to the post graduate students



THE OXFORD DENTAL COLLEGE

(Recognized by the Govt. of Karnataka, Affiliated to Rajiv Gandhi University of Health Sciences, Karnataka & Recognised by Dental Council of India, New Delhi) Bommanahalli, Hosur Road, Bangalore – 560 068.

Ph: 080-61754680 Fax: 080 – 61754693E-mail:deandirectortodc@gmail.com Website: www.theoxford.edu



Post graduate students being given demonstration on extracted teeth



Post graduate students being given demonstration on extracted teeth

THE OXFORD DENTAL COLLEGE

(Recognized by the Govt. of Karnataka, Affiliated to Rajiv Gandhi University of Health Sciences, Karnataka & Mamp; Recognised by Dental Council of India, New Delhi) Bommanahalli, Hosur Road, Bangalore – 560 068. Ph: 080-61754680 Fax: 080 – 61754693E-mail:deandirectortodc@gmail.com Website: www.theoxford.edu

Outcome Analysis -

Total of 16 post graduate students participates in the add on course hosted by Department of Conservative Dentistry and Endodontics. The students attended lecture and saw live demonstration of steps in esthetic restoration build.

Course Co-ordinator



THE OXFORD DENTAL COLLEGE

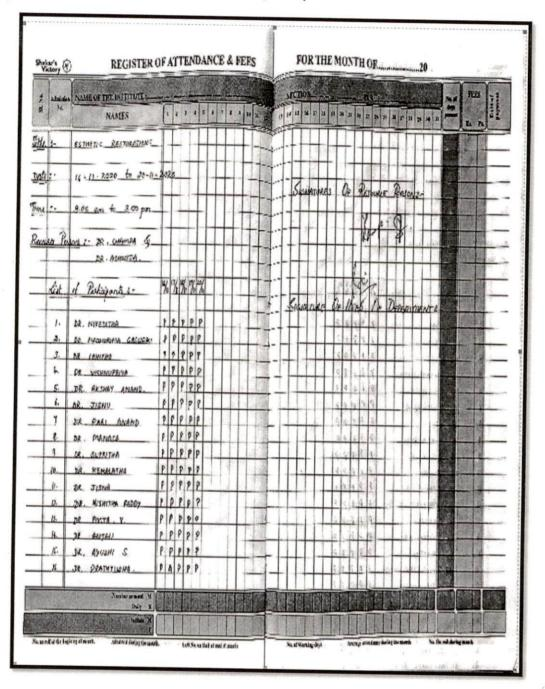
(Recognized by the Govt. of Karnataka, Affiliated to Rajiv Gandhi University of Health Sciences, Karnataka & Dental Council of India, New Delhi)

Bommanahalli, Hosur Road, Bangalore – 560 068.

Ph: 080-61754680 Fax: 080 – 61754693E-mail:deandirectortodc@gmail.com

Website: www.theoxford.edu

List of participants



किया सर्वत्र शोभते (

CHILDREN'S EDUCATION SOCIETY (Regd.)

THE OXFORD DENTAL COLLEGE

(Recognized by the Govt. of Karnataka, Affiliated to Rajiv Gandhi University of Health Sciences, Karnataka & Phi: Recognised by Dental Council of India, New Delhi)

Bommanahalli, Hosur Road, Bangalore – 560 068.

Ph: 080-61754680 Fax: 080 – 61754693E-mail:deandirectortodc@gmail.com

Website: www.theoxford.edu

Copies of Certificates issued



THE OXFORD DENTAL COLLEGE

(Recognized by the Govt. of Karnataka, Affiliated to Rajiv Gandhi University of Health Sciences, Karnataka & Dental Council of India, New Delhi)

Bommanahalli, Hosur Road, Bangalore – 560 068.

Ph: 080-61754680 Fax: 080 – 61754693E-mail:deandirectortodc@gmail.com

Website: www.theoxford.edu

Loupes in Dentistry

Circular

Date: 12-2-2021

This is to inform that the Department of Conservative Dentistry and Endodontics will be conducting an Add on Course on "Loupes in Dentistry" for post graduate students from 15.02.2021 to 19.02.2021.

Resource person: Dr. Srirekha A

Organizers: Department of Conservative Dentistry and Endodontics.

Beneficiaries: Post graduate students.

Venue: Department of Conservative Dentistry and Endodontics.

Time: 9.00 am-3.00 pm

Date	Time	Activity
15/02/2021	9:00 am	Registration
	9:15 am - 9:30 am	Welcome & Introduction
	9:30 am - 12:30 pm	Loupes Introduction followed by lecture on
	1:30 pm - 3:00 pm	loupes Questionnaire session
16/02/2021	9:00 am - 12:30 pm	Lecture on Microscope in dentistry
(8)	1:30 pm - 3:00 pm	Questionnaire session
17/02/2021	9:00 am - 3:00 pm	Demonstration on loupes
18/02/2021	9:00 am - 3:00 pm	Demonstration on microscope
19/02/2021	9:00 am - 3:00 pm	Hands on practice for the student participants on loupes and microscope

Professor & The Dept. of Conservative Dentistry & Endodontics
The Oxford Dental College, Bangalore

Dean and Director

The Oxford Dental College, Bommnahalli
Hosur Road Bengaluru - 560 068

Dean & Director



THE OXFORD DENTAL COLLEGE

(Recognized by the Govt. of Karnataka, Affiliated to Rajiv Gandhi University of Health Sciences, Karnataka & Recognised by Dental Council of India, New Delhi) Bommanahalli, Hosur Road, Bangalore – 560 068. Ph: 080-61754680 Fax: 080 – 61754693E-mail:deandirectortodc@gmail.com Website: www.theoxford.edu

Activity Report

Title: Loupes in Dentistry

Objective: To teach the post graduate students to use Loupes during Dental

treatment

Date: 15-02-2021 to 19-02-2021

Time: 9.00 am too 3.00 pm

Location: The Oxford Dental College, Bangalore

Organized by: Department of Conservative Dentistry & Endodontics

Audience: Post graduate students

Speaker: Dr. Srirekha

Method adopted: Lecture, hands on experience and live demonstration

Materials used: Power point presentation, pamphlets, flyers, banner, back drop and

videos

Description:

An Add-on course programme was organized by the Department of Conservative Dentistry and Endodontics from 15-02-2021 to 19-02-2021 on the topic:

"Loupes In Dentistry".

Total 25 post graduates from Department of Conservative Dentistry and Endodontics, assembled at 8:45 AM at The Department of Conservative Dentistry and Endodontics for Registration. The program started at 9:00 AM in the Department of Conservative Dentistry and Endodontics, with Dr. Archana giving a brief introduction about the programs in the following days followed by tea break at 11:30 am. A lecture was given on the same by Dr. Srirekha. A and students were explained about benefits of using loupes in treating different cases and their outcomes which was then followed by demonstration given to the students. There are three principal reasons for adopting magnifying loupes for operative dentistry: to enhance visualization of fine detail, to compensate for the loss of near vision (presbyopia) and to ensure maintenance of correct posture. The following days, Dr. Srirekha showed different types of Loupes. She gave a demonstration on how to use the loupes during dental treatment. She also gave a demonstration on use of microscope. The students attended a hands on how to use the loupes on extracted teeth. This gave them a better understanding of the use of loupes.



THE OXFORD DENTAL COLLEGE

(Recognized by the Govt. of Karnataka, Affiliated to Rajiv Gandhi University of Health Sciences, Karnataka & Ecognised by Dental Council of India, New Delhi)

Bommanahalli, Hosur Road, Bangalore – 560 068.

Ph: 080-61754680 Fax: 080 – 61754693E-mail:deandirectortodc@gmail.com Website: www.theoxford.edu



Dr. Srirekha giving a lecture on Loupes in Dentistry



Dr. Srirekha giving a demonstration on use of Loupes




THE OXFORD DENTAL COLLEGE

(Recognized by the Govt. of Karnataka, Affiliated to Rajiv Gandhi University of Health Sciences, Karnataka & Ecognised by Dental Council of India, New Delhi)

Bommanahalli, Hosur Road, Bangalore – 560 068.

Ph: 080-61754680 Fax : 080 – 61754693E-mail:deandirectortodc@gmail.com Website: www.theoxford.edu



Students participating in the add on course



Students trying the Loupes during the add on course

CHILDREN'S EDUCATION SOCIETY (Regd.) THE OXFORD DENTAL COLLEGE tognized by the Govt. of Karnataka, Affiliated to Raily Gandhi University of



(Recognized by the Govt. of Karnataka, Affiliated to Rajiv Gandhi University of Health Sciences, Karnataka & Dental Council of India, New Delhi)

Bommanahalli, Hosur Road, Bangalore – 560 068.

Ph: 080-61754680 Fax: 080 – 61754693E-mail:deandirectortodc@gmail.com

Website: www.theoxford.edu

Outcome Analysis -

A total of 30 students attended the add on course organized by Department of Conservative Dentistry & Endodontics. The students attended lectures, demonstrations and hands on and were enlightened about the different types of loupes. They were encouraged to use the Loupes during dental treatment.

Course Co-ordinator

अप्रवास क्षेत्र को जान ते हिंदा सर्वज को जान ते हिंदा सर्वज को जान ते हिंदा सर्वज को जान ते हैं

CHILDREN'S EDUCATION SOCIETY (Regd.)

THE OXFORD DENTAL COLLEGE

(Recognized by the Govt. of Karnataka, Affiliated to Rajiv Gandhi University of Health Sciences, Karnataka & Dental Council of India, New Delhi)

Bommanahalli, Hosur Road, Bangalore – 560 068.

Ph: 080-61754680 Fax: 080 – 61754693E-mail:deandirectortodc@gmail.com

Website: www.theoxford.edu

New Advances in Anesthetic Techniques

Department of Conservative Dentistry and Endodontics

Circular

Date: 27.02.2021

This is to inform that Department of Conservative Dentistry and Endodontics will be conducting a add on course for post-graduate students of the Department of Conservative Dentistry and Endodontics on "New Advances in Anesthetic Techniques". The program will be held from 01.03.2021 TO 05.03.2021 consisting of lecture, demonstration, hands on.

Speaker: Dr. Srirekha and Dr. Lekha

Organizers: Department of Conservative Dentistry and Endodontics

Venue: Lecture & Hands on: Room No. 3, Department of Conservative Dentistry and

Endodontics

Program schedule:

Days	Time	Activity
1	09.00 am - 10.30 am	Registration, Inauguration, Welcome address
	10.30 am - 11.00 am	Tea break
	11.00 am – 12.30 pm	History of anesthesia, contents of anesthesia, indications and contraindications
	12.30 pm- 1.30 pm	Lunch
	1.30 pm - 03.00 pm	Discussion
2	09.00 am - 10.45 am	Traditional anesthetic techniques, anatomical landmarks of Maxilla and Mandible
	10.30 am - 11.00 am	Tea break
	11.15 am - 12.30 pm	Recent advances in anesthetic techniques
	12.30 pm - 1.30 pm	Lunch
	1.30 pm - 03.00 pm	Discussion
3	09.00 am - 10.30 am	Demonstration and Explanation about traditional anesthetic techniques for mandible
	10.30 am - 11.00 am	Tea break
	11.00 am - 12.30 am	Demonstration and Explanation about traditional anesthetic techniques for maxilla
	12.30 pm - 1.30 pm	Lunch
	1.30 pm - 03.00 pm	Discussion



THE OXFORD DENTAL COLLEGE

(Recognized by the Govt. of Karnataka, Affiliated to Rajiv Gandhi University of Health Sciences, Karnataka & Delpised by Dental Council of India, New Delhi)

Bommanahalli, Hosur Road, Bangalore – 560 068. Ph: 080-61754680 Fax : 080 – 61754693E-mail:deandirectortodc@gmail.com

Website: www.theoxford.edu

4	09.00 am - 10.30 am	Demonstration of latest anesthetic techniques.
	10.30 am - 11.00 am	Tea break
	11.00 am - 12.30 pm	Demonstration of latest anesthetic
8		techniques.
	12.30 pm - 1.30 pm	Lunch
	1.30 am - 3.00 pm	Lecture on management of hot tooth
5	09.00 am - 10.30 am	Hands on for traditional techniques guided
	10.30 am - 11.00 am	Tea break
	11.00 am - 12.30 pm	Hands on for latest anesthetic techniques
	12.30 pm - 1.30 pm	Lunch
	01.30 pm - 3.00 pm	Vote of thanks followed by distribution of
		certificates

Prof. and HOD Professor & Head

Dept. of Conservative Dentistry & Endodontics The Oxford Dental College, Bangalore

Copy to:

1. All Departments HODs

Dean and Director

Dean and Director

The Oxford Dental College, Bommnahalli Hosur Road Bengaluru - 560 068



THE OXFORD DENTAL COLLEGE

(Recognized by the Govt. of Karnataka, Affiliated to Rajiv Gandhi University of Health Sciences, Karnataka & Delhi)

Bommanahalli, Hosur Road, Bangalore – 560 068.

Ph: 080-61754680 Fax: 080 – 61754693E-mail:deandirectortodc@gmail.com

Website: www.theoxford.edu

Activity Report

Title: New Advances in Anesthetic Techniques

Objective: To train post graduate students in using the latest anesthetic techniques

Date: 01-03-2021 to 05-03-2021

Time: 9.00 am-3.00 pm

Location: Department of Conservative Dentistry & Endodontics, 2nd floor, The Oxford

Dental College

Organized by: Department of Conservative Dentistry & Endodontics

Audience: Post graduate students

Speaker: Dr. Srirekha and Dr. Lekha

Method adopted: Lecture, hands on experience and live demonstration

Materials used: Power point presentation, flyers, banner, back drop and videos

Description:

The Department conducted an add on course for post-graduate students of Department of Conservative dentistry and Endodontics. The lecture, demonstration and hands were given by Dr. Srirekha. A and Dr. Lekha S on the topic-

"New Advances in Anesthetic Techniques".

Total 16 post graduates from Department of Conservative Dentistry and Endodontics, assembled at 8:45 AM to The Department of Conservative Dentistry and Endodontics for Registration. The program started at 9:00 AM in the Conservative Department, 2nd floor with Dr. Champa giving a brief introduction about the programs in the following days followed by tea break at 11-30. A lecture on "History of anesthesia, contents of anesthesia, indications and contraindications" by Dr. Srirekha. Post lunch there was a discussion. Day 2 started with a lecture on "Traditional anesthetic techniques, anatomical landmarks of Maxilla and Mandible" and "Recent advances in anesthetic techniques" by Dr. Lekha with a tea break in between, followed by lunch. There was a discussion towards the end of the day. Day 3 included Demonstration and Explanation about traditional anesthetic techniques for mandible and maxilla by Dr. Lekha. Then following lunch there was discussion with the students. Day 4 consisted of Demonstration of latest anesthetic techniques. By Dr. Srirekha followed by a special talk on management of hot tooth. Day 5 consists of hands on of traditional techniques and also the latest advance techniques. The program and the day ended by vote of thanks and distribution of certificates to the attendees.



THE OXFORD DENTAL COLLEGE

(Recognized by the Govt. of Karnataka, Affiliated to Rajiv Gandhi University of Health Sciences, Karnataka & mp; Recognised by Dental Council of India, New Delhi) Bommanahalli, Hosur Road, Bangalore – 560 068.

Ph: 080-61754680 Fax: 080 – 61754693E-mail:deandirectortodc@gmail.com Website: www.theoxford.edu



Dr. Srirekha giving a lecture to the post graduate students



Dr. Lekha giving a lecture to the post graduate students

THE OXFORD DENTAL COLLEGE

(Recognized by the Govt. of Karnataka, Affiliated to Rajiv Gandhi University of Health Sciences, Karnataka & Dental Council of India, New Delhi) Bommanahalli, Hosur Road, Bangalore - 560 068. Ph: 080-61754680 Fax: 080 - 61754693E-mail:deandirectortodc@gmail.com

Website: www.theoxford.edu

Dept. of Conservative Dentistry & Endodontics
The Oxford Dental College, Bangalore

Outcome Analysis -

Total of 16 post graduate students participates in the add on course hosted by Department of Conservative Dentistry and Endodontics. The students attended lecture and saw live demonstration of giving traditional and new techniques of anesthesia.



THE OXFORD DENTAL COLLEGE

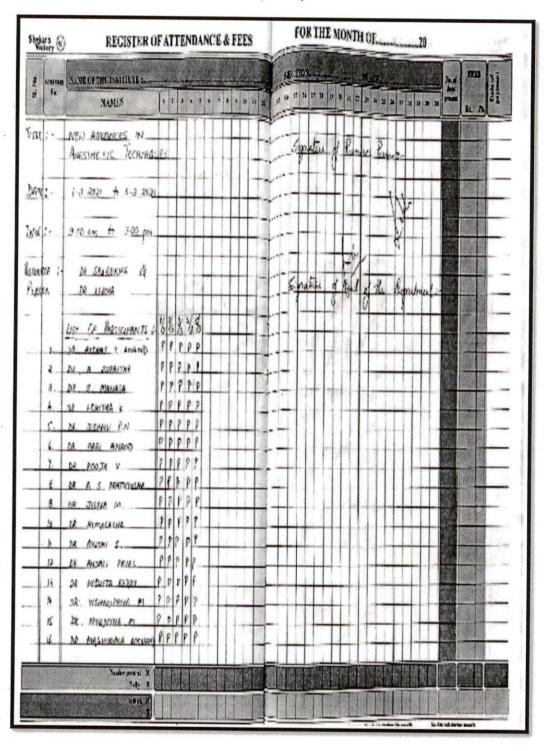
(Recognized by the Govt. of Karnataka, Affiliated to Rajiv Gandhi University of Health Sciences, Karnataka & Mercognised by Dental Council of India, New Delhi)

Bommanahalli, Hosur Road, Bangalore – 560 068.

Ph: 080-61754680 Fax: 080 – 61754693E-mail:deandirectortodc@gmail.com

Website: www.theoxford.edu

List of participants



क्षेत्र प्रशासनी के स्वाप्त के स

CHILDREN'S EDUCATION SOCIETY (Regd.)

THE OXFORD DENTAL COLLEGE

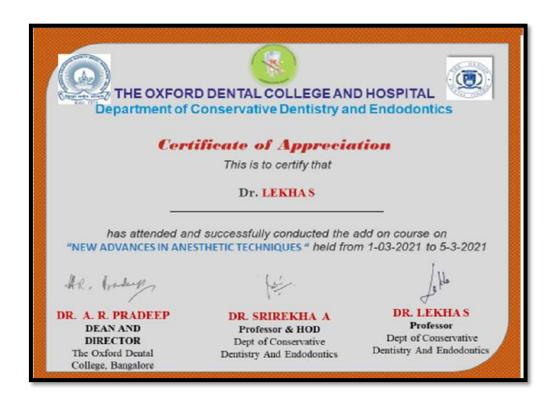
(Recognized by the Govt. of Karnataka, Affiliated to Rajiv Gandhi University of Health Sciences, Karnataka & Dental Council of India, New Delhi)

Bommanahalli, Hosur Road, Bangalore – 560 068.

Ph: 080-61754680 Fax: 080 – 61754693E-mail:deandirectortodc@gmail.com

Website: www.theoxford.edu

Copies of Certificates issued





THE OXFORD DENTAL COLLEGE

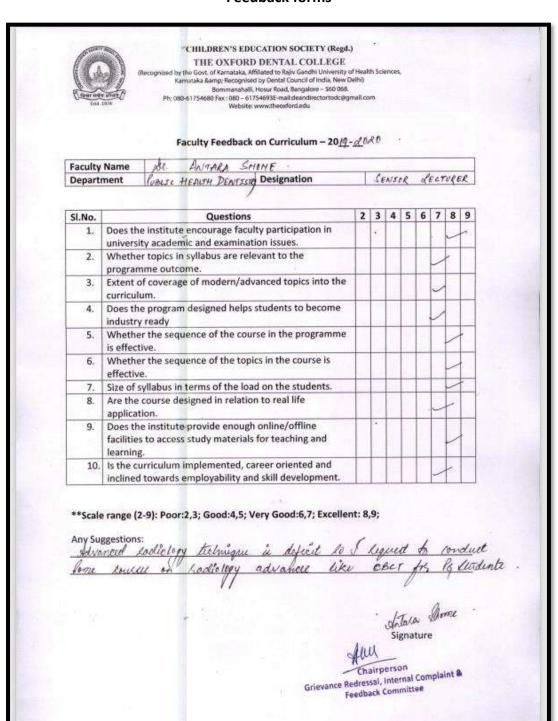
(Recognized by the Govt. of Karnataka, Affiliated to Rajiv Gandhi University of Health Sciences, Karnataka & Dental Council of India, New Delhi)

Bommanahalli, Hosur Road, Bangalore – 560 068.

Ph: 080-61754680 Fax: 080 – 61754693E-mail:deandirectortodc@gmail.com

Website: www.theoxford.edu

Feedback forms



THE OXFORD DENTAL COLLEGE

(Recognized by the Govt. of Karnataka, Affiliated to Rajiv Gandhi University of Health Sciences, Karnataka & Dental Council of India, New Delhi) Bommanahalli, Hosur Road, Bangalore - 560 068.

Ph: 080-61754680 Fax: 080 – 61754693E-mail:deandirectortodc@gmail.com Website: www.theoxford.edu



CHILDREN'S EDUCATION SOCIETY (Regd.) THE OXFORD DENTAL COLLEGE

(Recognized by the Govt, of Karnataka, Affiliated to Rajiv Gandhi University of Health Sciences,
Karnataka & Bamp; Recognised by Dental Council of India, New Delhi)
Bommanahalli, Hosur Road, Bangalore – 560 068.
Ph: 080-61754680 Fax: 080 – 61754693E-mail:deandirectortodc@gmail.com
Website: www.theoxford.edu

Students Feedback on Curriculum – 2019-20

Student Name	D Vinanalea T	USN	19 EX 13 D					
Program	MDS	Year	Brol M.D. 2019					

SI.No.	Questions	2	3	4	5	6	7	8	9
1.	Whether Institute adheres to the university academic calendar.		•			_	-		
2.	Whether course learning outcomes are oriented.						-	-	
3.	Whether Add-On/Certification courses are conducted every year.						1		
4.	Whether Enrichment/Value Added courses are conducted every year					_	7		
5.	Whether the institution is practicing latest Teaching and learning methodologies through interdepartmental training.						7		
6.	Whether the institution teaches subjects in sequence.					_		-	
7.	Whether the institution provide details of study materials before/after completion of course.						_	-	
8.	Whether field visit conducted are in relevance with program.							_	
9.	Does the institution organize enough Industry internship programs.						-	-	
10.	To what extent are industrial visits useful.							1	
11.	Practical Knowledge gained during Internship/Field Visit/Industry Visit.							-	-
12.	Impact of Courses learnt into Real- life application.						-	14	
13.	Orientation of learning outcomes and graduate attributes.							/	
14.	Midcourse improvement facilities provision.						-	1	
15.	The state of the s		10	1					
16.	Student centric and experiential learning								
17.	Effective mentorship provided							-	I

**Scale range (2-9): Poor:2,3; Good:4,5; Very Good:6,7; Excellent:8,9.

Any Suggestions	: 	need	coarecs	on	dental	loops	of their
	ue						



THE OXFORD DENTAL COLLEGE

(Recognized by the Govt. of Karnataka, Affiliated to Rajiv Gandhi University of Health Sciences, Karnataka & Dental Council of India, New Delhi)

Bommanahalli, Hosur Road, Bangalore – 560 068.

Ph: 080-61754680 Fax: 080 – 61754693E-mail:deandirectortodc@gmail.com Website: www.theoxford.edu

ABC.



CHILDREN'S EDUCATION SOCIETY (Regd.)

THE OXFORD DENTAL COLLEGE

decognized by the Govt. of Karnataka, Affiliated to Rajiv Gandhi University of Health-Sciences, Karnataka Bamir: Recognised by Dental Council of India, New Delhi) Bommanahalli, Hosur Road, Bangalore - 560 068. Ph: 080-61754680 Fax: 080 - 61754693E-mail:deandirectortodc@gmail.com Websita: www.theoxford.edu

Employer Feedback on Curriculum - 2019-20

Name of Employer	Dr. RAGHUNAND SINDAY	Designation	PROPRIETAR	
Contact No.	9886155151	E-mail ID	raghijs 11egmal	c
Company	YESHASHI DE	NTAL CLINIE	As The Asset	

Sl.No.	Questions	2	3	4	5	6	7	8	q
1.	Does the institute involve employer in academic council meeting of the institution				-			0	-
2.	Whether the curriculum offered is in relation to your current professional standards?								
3.	Whether the content of syllabus is sufficient to bridge the gap between academia and industry.								
4.	Whether the institute obtains employer insights on syllabi content with global trends					_			
5.	Whether the institute involves employer in designing bridge courses								1
6.	Whether the institute involves employer in conducting program specific industrial visits								
7.	Whether the institute involves employer in offering industrial internships						7	1	
8.	Whether the institute incorporates employer inputs on latest industry requirements in designing add- on/certificate programs					1		1	
9.	Does employer mentor for student projects		1	7	7	7	A	+	-
10.	Whether the design of the course offered provides scope for extra learning or self-learning.				-	1		1	

**Scale range (2-9): Poor:2,3; Good:4,5; Very Good:6,7; Excellent: 8,9;

Lecturally & auribmentainin as and with engine of superior of the superior of

Seal & Signature